

# Rio 2016 Paralympic Games

# TICKETING GUIDE

September 2015



# PARALYMPIC GAMES 7-18 September 2016

# IT'S RIO'S TURN

The Paralympic Games are approaching, and it is with great honour that the Rio 2016 Organising Committee announce the start of ticket sales for the competitions, which will take place from 7-18 September 2016.

Rio de Janeiro is currently the capital of world sport and is getting ready to offer unparalleled scenes for the performance of today's greatest athletes. At each sports venue it will be possible to experience the unique atmosphere provided by Paralympic sport, and witness new stories of overcoming and triumph.

Rio 2016 will have for sale a total of 3.3 million tickets for approximately 300 sporting sessions and two ceremonies. Tickets for the sports sessions will be priced between R\$10 and R\$130, facilitating participation in the event that will be staged in Brazil, South America for the first time.

In this guide, you will find the necessary information to become a Paralympic spectator. Take the time to read each page carefully and to familiarise yourself with the full event schedule. This will make it possible to compile the best programme for the event.

Your presence is of great importance. Come and be an active part of the Games, become part of history, bring your energy and enthusiasm. Words can't explain it - be there!

Carlos Nuzman Rio 2016 President

## Contents

Rio 2016: get ready!	6
Paralympic venues	
Get your tickets	18
Accessibility	26
Ceremonies	28
Daily competition schedule	30
Sports	32
General information	89
Ticketing FAQ	90




The Rio 2016 Games will take the action to four zones: Barra, Copacabana, Deodoro and Maracanã

# RIO 2016: GET READY!

The Rio 2016 Paralympic Games will feature 22 sports and 23 disciplines. They will take place over 11 competition days and include 4,350 athletes from 179 National Paralympic Committees.

One of the highlights of the competition schedule is the debuts of canoe and triathlon, giving the Games a fresher look. The majority of events will take place in the Barra zone, where competitions in 12 sports will be hosted across 12 sport venues, including Riocentro, with three separate pavilions inside. Competitions in the remaining disciplines will be held in nine arenas across Copacabana, Deodoro and Maracanã.

One sport, wheelchair basketball, will take place across two venues, Rio Olympic Arena and Carioca Arena 1, both of which are situated in Barra.



# **11 DAYS** of competition

**4,350** athletes

**179** National Paralympic Committees

## PARALYMPIC VENUES Competition zones and venues

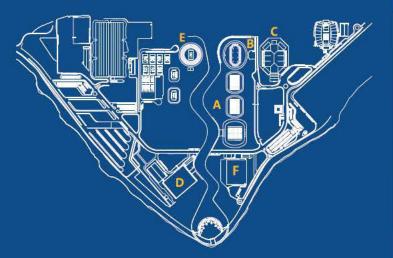
Barra **1** Riocentro Pavilions 2, 3 and 6 Barra Olympic Park A | Carioca Arenas 1, 2 and 3 B | Rio Olympic Velodrome C | Rio Olympic Arena D | Olympic Aquatics Stadium E | Olympic Tennis Centre F | Future Arena Non-competition venues International Broadcast Centre Main Press Centre Paralympic Village Pontal Deodoro 5 Youth Arena 👩 Deodoro Stadium 7 Olympic Equestrian Centre Olympic Shooting Centre Maracanã Olympic Stadium 🔟 Sambódromo 11 Maracanã Copacabana 😰 Marina da Glória 13 Lagoa Stadium 🛂 Fort Copacabana **Barra Olympic Park** 

**Pedra Branca State Park** 

Barra

8







# Barra zone

Barra da Tijuca will be the epicentre of the Rio 2016 Paralympic Games. Situated in the west region of the city, the area will host the majority of the competitions across its 12 venues, including those located in Barra Olympic Park and Riocentro. The area will also house fundamental non-sporting venues, such as the Paralympic Village, the International Broadcast Centre (IBC) and the Main Press Centre (MPC).





#### PARALYMPIC VILLAGE



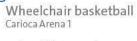
#### MAIN PRESS CENTRE AND INTERNATIONAL BROADCAST CENTRE



#### CARIOCA ARENAS 1, 2 AND 3








Wheelchair rugby Carioca Arena 1

#### OLYMPIC AQUATICS STADIUM



Swimming

#### **FUTURE ARENA**



X Goalball

#### **OLYMPIC TENNIS CENTRE**



PONTAL



Cycling road

#### **RIOCENTRO - PAVILIONS 2, 3 AND 6**





Table tennis Pavilion 3 Sitting volleyball Pavilion 6

tennis

#### **RIO OLYMPIC VELODROME**











Wheelchair basketball

# Copacabana zone

Located in the south of Rio de Janeiro, Copacabana is arguably the most famous neighbourhood in the city. Its beach, which stretches for over four kilometres, is a renowned postcard image across the world. People of all ages practise sports, swim or simply relax in the sun; it is the spirit of the neighbourhood. Against the background of Pão de Açúcar and Corcovado, Copacabana will be the perfect setting for marathon swimming and other outdoor competitions. The region will offer open-air events with a typically *carioca* atmosphere. The venues in the Copacabana zone are Fort Copacabana, Lagoa Stadium and Marina da Glória.



Athletics (Marathon)



200 Triathlon

#### LAGOA STADIUM







#### MARINA DA GLÓRIA





# Deodoro zone

Also located in the western part of Rio de Janeiro, the Deodoro zone relies on train lines to connect the neighbourhood to the centre and, from there, the rest of the city. The venues constructed for the 2007 Pan and Parapan American Games – which are being used for the Rio 2016 Paralympic Games – led to a growth in the practise of sports in the Deodoro region. The expectation is that the enthusiasm for Paralympic sports such as football 7-a-side and wheelchair fencing will increase even further with the Games.

### Venues

#### **DEODORO STADIUM**





Football 7-a-side

#### **OLYMPIC EQUESTRIAN CENTRE**





#### **OLYMPIC SHOOTING CENTRE**





Shooting

#### YOUTH ARENA





Wheelchair fencing

# **Maracanã** zone

The Maracanã zone includes two of the most iconic locations in Rio de Janeiro: the Maracanã Stadium and the Sambódromo – as well as the Olympic Stadium, built for the Rio 2007 Pan and Parapan American Games. Located in the north of Rio, the Maracanã is just a few minutes from the city centre. Thousands of people visit the site every day, either for work or exercise, taking advantage of the tracks that surround the sport complexes. The whole area is amply served by transport and leisure options. The Maracanã Stadium will be the stage for the opening and closing ceremonies of the Rio 2016 Paralympic Games.






Opening and closing ceremonies



#### SAMBÓDROMO





#### OLYMPIC STADIUM





# GET YOUR TICKETS

The Rio 2016 ticket application process is available only for Brazilian residents over 18 years of age with a CPF (Brazilian tax ID). Only one account per CPF will be allowed. The following information will help you navigate all steps on the Rio 2016 ticket website (<u>www.rio2016.com/tickets</u>) and offer you the greatest opportunity of buying tickets for the Paralympic Games.

If you live outside Brazil and want to attend the Games, it will be necessary to contact the Authorised Ticket Reseller (ATR) for your territory to purchase tickets. Further information about the ATRs is available at www.rio2016.com/spectators.

Both residents and non-residents will also be able to purchase any remaining tickets at our ticket box offices from June 2016 onwards.

#### PARALYMPIC TICKET PROGRAMME Learn more about the Paralympic Games ticket process

2015 SEPTEMBER	OCTOBER	DECEMBER	2016 MAY	JUNE
Random draw sign-up phase	Random drav results	w Online sales	Start of ticket delivery	Tickets will go on sale at the ticket offices

# THE TICKETS

Tickets for the Rio 2016 Paralympic Games will have a special design, so that you may take away a memorable souvenir. There will be two types of ticket available.

#### STANDARD TICKETS

These will have a standard, single design for every session of the Paralympic Games. Standard tickets should be collected at the Rio 2016 ticket box offices.

#### **SOUVENIR TICKETS**

This special version with a commemorative design for each sport will be delivered to the spectator's home address. When purchasing tickets through the Rio 2016 website, you should choose secure courier SEDEX as the delivery method.

However, please note that this option may not be available at the time of your purchase, as Rio 2016 must establish a deadline to be able to print and deliver the tickets on time for the Games. Further information will be released on the Rio 2016 website in the near future.



# TICKET PURCHASE

As the box offices are only expected to open in June 2016, for most phases of the Ticket Programme the Rio 2016 website will be the only way to buy Paralympic Games tickets for Brazilian residents. Each applicant must create a Rio 2016 ticket account to submit a request. Please read the following information carefully to have a better understanding of how to buy your tickets.

# KEEP IN MIND THAT WHEN YOU APPLY FOR TICKETS, YOU WILL ALSO BE CHOOSING:

#### A SPORT


There are two ceremonies and 22 sports to choose from. One sport, cycling, is broken down into two disciplines, road and track. Sports are also subdivided into categories, according to the athlete's type of impairment. You will find details of each discipline and category in this guide, with further information on the Rio 2016 ticket website (www.rio2016.com/tickets).

#### A SESSION

The Paralympic Games take place over 12 days. Each day is broken down into sessions classified as preliminaries, quarter-finals, semi-finals and final. The Games will have around 300 sessions and you can apply for a maximum of 20 sessions per account within the draw phase. Please take the time to make your selections carefully.

#### A PRICE CATEGORY

You will always select a ticket for a particular price category rather than for specific seats. A group of seats was determined for each venue by price category. Most sessions have tickets available in more than one price category and some will have up to four price categories available for selection – as is the case with the opening and closing ceremonies of the Games. All categories will provide a great Games experience. See the following example of the Olympic Stadium with its categories defined and colour-coded for the athletics competition.



#### DRAW PHASE APPLICATION

The draw phase is the first and best opportunity to purchase your tickets for the Paralympic Games, as everyone has an equal chance of success. The random draw will be run by sessions and not orders, which increases your chance of being selected. This phase will have one round.

#### RANDOM DRAW

Applications will run from 7-30 September 2015. All Brazilian residents over 18 years of age with a valid CPF can make a request. Only one request per CPF will be allowed. You will be able to choose up to 20 sessions with a limit of eight or 12 tickets per session (for higher and lower demand sessions, respectively). After the draw has been made, everyone will receive an email with the results announced no later than October 2015.

#### **ONLINE SALES**

The online sales phase will begin in December 2015 and tickets will be sold on a first-come, first-served basis. Spectators – Brazilian residents only – must use the same account already created on the site, and the same limit of 20 sessions per request will apply. However, there is no request limit. New spectators are also welcome to register to apply for tickets.

#### TICKET BOX OFFICE SALES

Remaining tickets will be available at the ticket box offices located in the four competition zones from June 2016.



# TICKET PRICES

Rio 2016 will have entrance prices for Paralympic sessions starting at R\$10. These prices vary according to the ceremony, sport, discipline, competition phase and the price category you choose. Please refer to the Ticket Price List on our website (http://www.rio2016.com/sites/default/ files/users/rio2016\_files/paralimpic\_ticket\_ prices.pdf) for more details.

#### HALF-PRICE ENTRANCE

There will be half-price entrance to all sessions for:

- Brazilian residents over 60 years of age, obese people and wheelchair users, people with additional accessibility requirements, people with reduced mobility (with companions): valid for all price categories of any session
- Students and teachers (municipal public schools of Rio de Janeiro only): valid for the lowest priced categories of each session

To attend a session with half-price entrance, spectators must provide proof of eligibility at the time of the session. If you are not eligible for the discount, even if you hold a half-price ticket, you will not be allowed to attend the session. Please note that discounts are not cumulative.

# by or tickets a session

There are ticket limitations for each session. You can select up to eight or 12 tickets per session, according to demand and number of seats available at the venue. These limitations will enable a fair allocation of seats, giving a broad number of spectators a greater chance of enjoying the once-in-alifetime experience of attending the Rio 2016 Paralympic Games.

## PAYMENT



worldwide sponsor Visa. Proud Sponsor of the Paralympic Games and the only card accepted

	PAYMENT METHO	DDS	
	DRAW PHASE	ONLINE SALES	TICKET BOX OFFICES
Bradesco Visa credit card	up to five installments	$\checkmark$	$\checkmark$
Visa credit card	up to three installments	$\checkmark$	$\checkmark$
Rio 2016 Virtual Payment	$\checkmark$	$\checkmark$	$\checkmark$
Cash			$\checkmark$
Visa debit card			$\checkmark$

## HOW TO OBTAIN A VISA CARD

As you will need a Visa card to purchase tickets online, and a Visa card or cash for all purchases when you arrive at the Games, plan ahead and apply for one now by contacting your bank or by visiting the following link: **www.visa.com.br/contatos**. Otherwise, you can easily get a Rio 2016 Virtual Payment solution by accessing **www.rio2016.com/virtualpayment**. You will be able to recharge it via any electronic payment method.



# TICKET DELIVERY

When purchasing tickets online either during the random draws or the online phase, you will be asked to choose a delivery method.

#### SECURE COURIER (SEDEX)

Your best option is to have souvenir tickets delivered directly to your home via the secure courier service (SEDEX). Commemorative tickets have a special design, unique for each sport and ceremony. Home delivery is convenient and safe, and allows you to avoid waiting in line to collect your tickets at a box office. The cost for SEDEX delivery is R\$12 per delivery, no matter how many tickets you purchase, and all tickets purchased on the same account prior to February 2016 will be delivered together. Tickets will be delivered from May 2016.

#### TICKET BOX OFFICE COLLECTION

You may also choose to collect your tickets in person from one of our ticket box offices from June 2016. Tickets collected from box offices will be printed on a standard (non-commemorative) basis. We highly recommend that you choose home delivery to avoid queues.

# OFFICIAL SALES CHANNELS

#### RIO 2016 TICKET WEBSITE

www.rio2016.com/tickets

The Rio 2016 ticket website is the only official channel for residents of Brazil to request tickets for the Paralympic Games in the draw phase and online sales stage, until June 2016, when the ticket box offices will open.

#### AUTHORISED TICKET RESELLERS (ATRs)

For spectators outside Brazil, Authorised Ticket Resellers have been appointed to sell tickets on behalf of Rio 2016. Information on all ATRs is available at **www.rio2016.com/ spectators**. Please check this list to find the contact information of the official ATR in your country or territory.

#### RIO 2016 TICKET BOX OFFICES

Ticket box offices will open in June 2016 for collection and sales. Any remaining tickets will be available for purchase. A list of all ticket box office locations, including opening dates and operating hours, will be available in early 2016 on the Rio 2016 ticket website.

# ACCESSIBILITY

Rio 2016 is proud to ensure that its venues are constructed as accessibly as possible to improve the Paralympic experience for all spectators. Rio 2016 will ensure that space is available for spectators with accessibility needs, in accordance with current legislation.

#### WHEELCHAIR SPACES

A limited number of wheelchair spaces will be available at each session, according to the availability of the venue. Each wheelchair user is entitled to be accompanied by one companion, and both the wheelchair user and companion are eligible for half-price tickets. This discount cannot be combined with any other discount for which the ticket holder may be eligible, and the request must be made when submitting the ticket purchase application.

## REQUEST FOR ACCESSIBLE SEATING

#### DRAW PHASE

When applying for tickets during the draw phase, please indicate how many tickets you require for each type of accessible seating needed. The choices are:

- Wheelchair users and companions
- People with reduced mobility (mobility restrictions not requiring a wheelchair) and companions
- Obese people
- People with another documented impairment, such as audibly or visually impaired, and companions

People who are awarded tickets in the draw and have indicated that they have another documented impairment or reduced mobility will be contacted by a Rio 2016 representative to discuss their specific needs. We will make every effort to accommodate all accessible seating needs.

#### ONLINE SALES PHASE

When the first-come, first-served online sales begin in December 2015, Rio 2016 Ticket Customer Service will provide a call centre for sales support to all spectators with an impairment. This is an exclusive service for the purchase of accessibility seats.

#### ACCESSIBLE SERVICES

The Rio 2016 Paralympic Committee has the task of ensuring that each venue built in the city is accessible to all spectators, who are given the best possible experience during the Games. Rio 2016 will offer seats for spectators with an impairment, in accordance with applicable laws. Other facilities will be provided to assist spectators, such as:

- Rio 2016 Ticket Customer Service
- Preferential queues at Rio 2016 ticket box offices

- Accessible toilet facilities at competition venues
- Wheelchair loan service
- Special assistance for wheelchair users in the venue
- Storage for pushchairs and prams
- Accessibility information kiosk
- Golf carts available for those with a mobility impairment (in select venues only)
- Relief areas for guide dogs
- Special assistance for those with a visual impairment

## OPENING CEREMONY 7 SEPTEMBER 2016 CLOSING CEREMONY 18 SEPTEMBER 2016

Some of the most vibrant aspects of Brazilian culture, such as music and our celebrated festive spirit, will be present at the opening and closing ceremonies of the Games, in the legendary Maracanã Stadium, temple of Brazilian football and icon of world sport. A majestic spectacle is being prepared for the opening ceremony to ensure a warm, impressive reception for the athletes and spectators, and to set the tone for the huge flow of emotions that will be maintained throughout the Rio 2016 Paralympic Games.

The closing ceremony is an unforgettable opportunity for all those directly involved in the Games to participate in an enormous celebration of the delivery of the biggest sporting event in the world, marking an emotional conclusion to a once-in-a-lifetime sporting sensation.

#### SPECTATOR AREA

Maracanã



		Session description Session code	Session	Price	Ticket			
Date	Session time			A	В	¢	D	limit
<b>7 SEP</b> Wednesday	18:00-22:00	Opening Ceremony	PZO01	1,200	500	200	100	8
<b>18 SEP</b> Sunday	18:00-22:00	Closing Ceremony	PZC01	1,000	400	200	100	8

#### How to get there

#### Maracanã - Maracanã Zone

- 💂 Supervia São Cristóvão Station
- (a) Metro Line 2 São Cristóvão Station
- (a) Metro Line 1 São Francisco Xavier Station

# 7-18 September Daily competition schedule

			7	8	9
Sport	Venue	Zone	Wednesday	Thursday	Friday
Archery	Sambódromo	Maracanã			
Athletics	Olympic Stadium	Maracanã		٠	•
Athletics - Marathon	Fort Copacabana	Copacabana			
Boccia	Carioca Arena 2	Barra			
Canoe	Lagoa Stadium	Copacabana			
Cycling Road - TBC	Pontal	Barra			
Cycling Track	Rio Olympic Velodrome	Barra		٠	٠
Equestrian	Olympic Equestrian Centre	Deodoro			
Football 5-a-Side	Olympic Tennis Centre - Court 1	Barra			•
Football 7-a-Side	Deodoro Stadium	Deodoro		٠	
Goalball	Future Arena	Barra		٠	
obut	Carioca Arena 3	Barra		٠	•
Powerlifting	Riocentro - Pavilion 2	Barra		٠	•
Rowing	Lagoa Stadium	Copacabana			٠
Sailing	Marina da Glória	Copacabana			
Shooting	Olympic Shooting Centre	Deodoro		٠	•
Sitting Volleyball	Riocentro - Pavilion 6	Barra			•
Swimming	Olympic Aquatics Stadium	Barra		٠	٠
Table Tennis	Riocentro - Pavilion 3	Barra		٠	٠
Triathlon	Fort Copacabana	Copacabana			
	Carioca Arena 1	Barra		٠	
Wheelchair Basketball	Rio Oympic Arena	Barra		•	٠
Wheelchair Fencing	Youth Arena	Deodoro			
Wheelchair Rugby	Carioca Arena 1	Barra			
	Olympic Tennis Centre - Centre Court	Barra			٠
Wheelchair Tennis	Olympic Tennis Centre - Court 2	Barra			•
	Olympic Tennis Centre - Courts 3-9	Barra			٠
Opening Ceremony	Maracană	Maracanã	•		
Closing Ceremony	Maracanà	Maracanã			

Use this schedule to help you plan your Paralympic Games experience. All competition schedules included in this guide are subject to change.

10	11	12	13	14	15	16	17	18
Saturday	Sunday	Monday	Tueday	Wednesday	Thursday	Friday	Saturday	Sunday
٠	٠	•	٠	٠	٠	٠	٠	
•	•	•	•	•	•	•	•	
								•
•	•	•	•	•	•	•		
				•	•			
				•	•	•	•	
٠	•							
	•	•	•	•	•	•		
	•	•	٠		•		•	
•		•		•	•	•		
•	•	•	•	•	•	•		
•		•	•	•				
•	•			, , , , , , , , , , , , , , , , , , ,				
-								
•	•	•	•	•				
•	•	•	٠	•	•	•	•	•
•	•	•	•	•	•	•	•	
٠	٠	•	٠	•	٠	٠	•	
•	•							
٠	٠	•						
•	•	•	•	•	•	•	•	
		٠	٠	•	٠	•		
				•	•	•	•	•
٠	٠	٠	٠	٠	٠	٠		
•	•	•	•	•				
•	•	•	٠					
								•

Hasihin Sanawi of Malaysia competes in the men's individual recurve on day 5 of the London 2012 Paralympic Games



Contested by athletes with cerebral palsy, paraplegics, quadriplegics, amputees, sufferers of dysfunctional, progressive diseases and other impairments, Paralympic archery is disputed in the same format and with the same objective as the Olympic discipline: to hit the 10-circled target with the arrows, positioned 70m away with recurve bow and 50m with compound bow.

#### DOUBLE PARTICIPATION

The competition area is identical, while the equipment is similar to the Olympic discipline. For this reason, should an athlete obtain a good enough score, Paralympic athletes can compete at the Olympic Games. That was the case for New Zealander Neroli Fairhall, at Los Angeles 1984, and Italian Paola Fantato, at Atlanta 1996.

#### FUNCTIONAL CLASSIFICATION

There are three categories in Paralympic archery:

Open - Athletes have an impairment in the legs and use a wheelchair or have a balance impairment and shoot standing or resting on a stool. Open category athletes may shoot in recurve or compound competitions, under standard rules, and the category features at the Paralympic Games.

W1 - Athletes may have impairment in the legs and make use of a wheelchair. W1 athletes may shoot either a recurve or a compound bow modified from standard rules. There are no separate competitions for the two disciplines, and the category also features at the Paralympic Games.

The third category, which does not feature at the Paralympic Games, is for visually impaired athletes.

#### **DEFINING MOMENT**

One of the most memorable moments at the Barcelona 1992 Olympic Games Opening Ceremony was provided by a Paralympic archer. Spaniard Antonio Rebello, winner of two silver medals and one bronze in the history of the competition, shot a flaming arrow into the Olympic cauldron, and was responsible for opening the biggest sporting event on the planet.

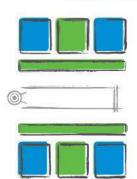
#### How to get there

Sambódromo - Maracanã Zone

- Detro Line 1 Praça 11 Station
- A Metro Line 1 Central Station
- Metro Line 2 Cidade Nova Station

#### SPECTATOR AREAS Sambódromo





Date Sessio	Session time	Session description	Session code	Price ca (R	Ticket		
zate	Jession diffe	Session description		A	В	limit	
	09:00-12:20	Team Recurve Open: 1/8 eliminations		PAR03	20	10	12
<b>11 SEP</b> Sunday	15:00-18:50	<ul> <li>Team Recurve Open: quarter-finals</li> <li>Team Recurve Open: semi-finals</li> <li>Team Recurve Open: bronze medal match</li> <li>Team Recurve Open: gold medal match</li> <li>Team Recurve Open: victory ceremony</li> </ul>	8	PAR04	30	20	8
	09:00-12:20	Team Compound Open: 1/8 eliminations		PAR05	20	10	12
<b>12 SEP</b> Monday	15:00-18:50	থেত Team Compound Open: quarter-finals গেত Team Compound Open: semi-finals গেত Team Compound Open: bronze medal match গেত Team Compound Open: gold medal match গেত Team Compound Open: victory ceremony	۲	PAR06	30	20	8
	09:00-13:00	Ø Individual Recurve Open: 1/16 eliminations		PAR07	20	10	12
<b>13 SEP</b> Tuesday	15:00-19:30	<ul> <li>Individual Recurve Open: 1/8 eliminations</li> <li>Individual Recurve Open: quarter-finals</li> <li>Individual Recurve Open: semi-finals</li> <li>Individual Recurve Open: bronze medal match</li> <li>Individual Recurve Open: gold medal match</li> <li>Individual Recurve Open: victory ceremony</li> </ul>	8	PAR08	30	20	8
	09:00-13:00	Individual Compound Open: 1/16 eliminations		PAR09	20	10	12
14 SEP Wednesday	15:00-19:30	© Individual Compound Open: 1/8 eliminations © Individual Compound Open: quarter-finals © Individual Compound Open: semi-finals © Individual Compound Open: bronze medal match © Individual Compound Open: gold medal match © Individual Compound Open: victory ceremony	۲	PAR10	30	20	8
	09:00-13:00	Individual Recurve Open: 1/16 eliminations		PAR11	20	10	12
<b>15 SEP</b> Thursday	15:00-19:30	<ul> <li>Individual Recurve Open: 1/8 eliminations</li> <li>Individual Recurve Open: quarter-finals</li> <li>Individual Recurve Open: semi-finals</li> <li>Individual Recurve Open: bronze medal match</li> <li>Individual Recurve Open: gold medal match</li> <li>Individual Recurve Open: victory ceremony</li> </ul>	۲	PAR12	30	20	8
16 SEP	09:00-13:30	<ul> <li>Individual Compound Open: 1/8 eliminations</li> <li>Individual Compound Open: quarter-finals</li> <li>Individual Compound Open: semi-finals</li> <li>Individual Compound Open: bronze medal match</li> <li>Individual Compound Open: gold medal match</li> <li>Individual Compound Open: semi-finals</li> </ul>	8	PAR13	30	20	8
Friday	15:00-19:30	<ul> <li>Individual Recurve / Compound W1: 1/8 eliminations</li> <li>Individual Recurve / Compound W1: quarter-finals</li> <li>Individual Recurve / Compound W1: semi-finals</li> <li>Individual Recurve / Compound W1: pronze medal match</li> <li>Individual Recurve / Compound W1: gold medal match</li> <li>Individual Recurve / Compound W1: victory ceremony</li> </ul>	8	PAR14	30	20	8
<b>17 SEP</b> Saturday	09:00-13:30	<ul> <li>Individual Recurve / Compound W1: 1/8 eliminations</li> <li>Individual Recurve / Compound W1: quarter-finals</li> <li>Individual Recurve / Compound W1: semi-finals</li> <li>Individual Recurve / Compound W1: bronze medal match</li> <li>Individual Recurve / Compound W1: gold medal match</li> <li>Individual Recurve / Compound W1: victory ceremony</li> </ul>	8	PAR15	30	20	8
	15:00-18:50	Compound W1: quarter-finals Compound W1: semi-finals Compound W1: bronze medal match Compound W1: gold medal match Compound W1: gold medal match Compound W1: victory ceremony	8	PAR16	30	20	8

ä



The Paralympic programme is practically the same as the Olympic Games. On the track, the athletes run distances that vary from 100 to 10,000 metres. In the field, there are the disciplines of jumping, throwing and launching, in addition to the marathon and pentathlon. The difference is that there are events for athletes with a visual impairment, wheelchair users and athletes with prostheses, and that each has functional classifications to guarantee a level playing field.

#### **FULL AGENDA**

Paralympic athletics has a peculiarity: several events are the same distance. While at the Olympic Games we watch the 100m sprint only twice, once in the men's and again in the women's, at the Paralympic Games the 100m is raced 29 times, divided into 15 classes for men and 14 for women.

#### CODE

On account of athlete classification, the names of the events follow a code, and the letter "T" is used for track events, while "F" is used for field events. The number indicates the degree of the athlete's impairment.

#### ALAN FONTELES

A congenital failure hindered the development of his legs, but it didn't stop the Brazilian from becoming one of the fastest men in the world. Current Paralympic champion in the 200m T44 class (for double amputees), Alan Fonteles hopes to increase his medal collection at the Rio 2016 Games.

#### How to get there

Olympic Stadium - Maracanã Zone (track and field)

😡 Rail (Supervia) - Engenho de Dentro Station


Fort Copacabana - Copacabana Zone (marathon)

- Metro Line 1 Cantagalo Station (Rua Xavier da Silveira exit)
- (a) Metro Line 1 and Metro Line 4 Gal. Osório Station (Rua Sá Ferreira exit)

Alan Fonteies of Brazil competes in the men's 100m - T44 heat 1 on day 7 of the London 2012 Paralympic Games

#### SPECTATOR AREAS Olympic Stadium





Date	Session time	time Session description			Pric	Ticket		
Date	Session time			code	A	B	¢	limit
	10:00-13:00	© 5000m T11: final © 5000m T11: victory ceremony © Shot Put F32: final © Discus F52: final © 100m T11: round 1 © Long Jump F11: victory ceremony © Shot Put F12: final © Shot Put F12: victory ceremony © 100m T12: round 1 © 400m T12: round 1 © 100m T53: round 1	8	PAT01	40	30	20	8
08 SEP Thursday	17:30-20:30	<ul> <li>100m T36: round 1</li> <li>Shot Put F57: final</li> <li>100m T44: round 1</li> <li>Shot Put F41: victory ceremony</li> <li>Shot Put F41: victory ceremony</li> <li>400m T20: round 1</li> <li>Discus F37: final</li> <li>Discus F37: victory ceremony</li> <li>Long Jump F47: final</li> <li>Long Jump F47: rinal</li> <li>Long Jump F47: victory ceremony</li> <li>400m T2: semi-finals</li> <li>100m T53: final</li> <li>100m T53: rinal</li> <li>100m T54: round 1</li> <li>100m T37: round 1</li> <li>100m T37: round 1</li> <li>100m T38: round 1</li> <li>100m T38: round 1</li> </ul>	۲	PATO2	70.	60	50	8
	10:00-13:00	<ul> <li>100m T53: round 1</li> <li>Club Throw F32: final</li> <li>Javelin F54: final</li> <li>100m T36: round 1</li> <li>Shot Put F57: victory ceremony</li> <li>100m T36: final</li> <li>100m T36: victory ceremony</li> <li>Long Jump F44: final</li> <li>Long Jump F44: victory ceremony</li> <li>Shot Put F41: final</li> <li>Shot Put F41: final</li> <li>Shot Put F41: final</li> <li>Otom T35: round 1</li> <li>Shot Put F41: victory ceremony</li> <li>100m T35: round 1</li> <li>Shot Put F41: victory ceremony</li> <li>100m T35: round 1</li> <li>Shot Put F41: victory ceremony</li> <li>100m T13: final</li> <li>100m T13: final</li> <li>400m T20: final</li> <li>400m T20: victory ceremony</li> <li>100m T11: semifinais</li> <li>100m T34: semifinais</li> <li>100m T54: semifinais</li> </ul>	ĕ	PATO3	40	30	20	8
09 SEP Friday	17:30-20:55	<ul> <li>100m T35; final</li> <li>Javelin F34; final</li> <li>100m T37; final</li> <li>100m T37; final</li> <li>100m T32; victory ceremony</li> <li>Javelin F54; final</li> <li>Club Throw F32; victory ceremony</li> <li>Javelin F54; victory ceremony</li> <li>Discus F11; final</li> <li>5000m T54; round 1</li> <li>100m T35; victory ceremony</li> <li>100m T36; victory ceremony</li> <li>100m T37; victory ceremony</li> <li>100m T37; victory ceremony</li> <li>100m T36; victory ceremony</li> <li>100m T37; victory ceremony</li> <li>100m T36; victory ceremony</li> <li>100m T37; victory ceremony</li> <li>100m T38; victory ceremony</li> <li>100m T38; victory ceremony</li> <li>100m T38; victory ceremony</li> <li>100m T53; final</li> <li>Javelin F44; victory ceremony</li> <li>100m T12; final</li> <li>100m T12; victory ceremony</li> <li>100m T12; victory ceremony</li> <li>100m T54; victory ceremon</li></ul>	*	PAT04	110	90	70	8

🕥 Men's event 🛛 😨 Women's event 🎳 Victory Ceremony

Date Session time		Session description	Session	Price	Ticket		
Jane	Session time		code		В	C	limit
10:00-13:00 10:00	<ul> <li>Men's Discus F56: final</li> <li>Shot Put F54: final</li> <li>100m T11: round 1</li> <li>Long Jump F12: final</li> <li>Long Jump F12: not provide the second seco</li></ul>	PAT05	40	30	20	8	
10 SEP Saturday	17:30-20:30	<ul> <li>100m T13: round 1</li> <li>Shot Put F33: final</li> <li>Javelin F56: final</li> <li>Shot Put F20: victory ceremony</li> <li>Shot Put F20: victory ceremony</li> <li>100m T36: final</li> <li>100m T36: victory ceremony</li> <li>Shot Put F54: victory ceremony</li> <li>Discus F56: victory ceremony</li> <li>Diom T34: final</li> <li>100m T34: victory ceremony</li> <li>Javelin F37: final</li> <li>Javelin F37: victory ceremony</li> <li>Coom T33: victory ceremony</li> <li>Long Jump F42: final</li> <li>200m T42: round 1</li> <li>Long Jump F42: victory ceremony</li> <li>Goom T38: final</li> <li>100m T38: final</li> <li>Shot Put F20: victory ceremony</li> <li>Long Jump F42: final</li> <li>Coom T42: round 1</li> <li>Shot Put F42: victory ceremony</li> <li>Goom T38: final</li> <li>Toom T38: final</li> </ul>	PATO 6	70	60	50	8
10:00-13:10	10:00-13:10	<ul> <li>400m T54: round 1</li> <li>Shot Put F34: final</li> <li>S000m T54: victory ceremony</li> <li>Discus F44: final</li> <li>Discus F44: final</li> <li>Discus F44: victory ceremony</li> <li>Shot Put F33: victory ceremony</li> <li>Shot Put F33: victory ceremony</li> <li>100m T47: final</li> <li>100m T47: victory ceremony</li> <li>100m T47: victory ceremony</li> <li>100m T37: final</li> <li>100m T37: victory ceremony</li> <li>100m T37: victory ceremony</li> <li>100m T37: victory ceremony</li> <li>100m T37: victory ceremony</li> <li>100m T35: victory ceremony</li> <li>100m T35: victory ceremony</li> <li>100m T35: victory ceremony</li> <li>200m T55: round 1</li> <li>400m T53: final</li> <li>1500m T37: victory ceremony</li> <li>1500m T37: victory ceremo</li></ul>	PAT07	40	30	20	8
	17:30-20:40	<ul> <li>100m T34: round 1</li> <li>Club Throw F51: final</li> <li>400m T53: final</li> <li>400m T53: victory ceremony</li> <li>5hot Put F34: victory ceremony</li> <li>400m T54: round 1</li> <li>Shot Put F40: final</li> <li>Shot Put F40: final</li> <li>Shot Put F40: final</li> <li>Shot Put F40: victory ceremony</li> <li>Long Jump F38: final</li> <li>Long Jump F38: victory ceremony</li> <li>1500m T13: victory ceremony</li> <li>1500m T13: victory ceremony</li> <li>100m T47: final</li> <li>100m T47: victory ceremony</li> <li>100m T47: victory ceremony</li> <li>200m T42: final</li> <li>200m T42: final</li> <li>200m T42: sinal</li> <li>200m T42: sinal</li> <li>200m T44: round 1</li> </ul>	PAT08	70	60	50	8

🛛 Men's event 🛛 Women's event 🎳 Victory Ceremony

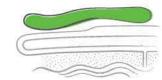
Date	Session time	Session description	Session	Prio	e category	(R\$)	Ticket
Date	Session time	Session description	code	. A	В	с	limit
	10:00-13:00	© 400m T52: round 1 Shot Put F53: final 400m T54: final 400m T54: victory ceremony 400m T37: round 1 Club Throw F51: victory ceremony Club Jump F36: final 200m T35: final 200m T35: final 200m T35: final 200m T12: final 200m T12: final 500m T12: final 500m T36: round 1 200m T36: round 1 200m T54: round 1	PATO9	40	30	20	8
12 SEP Monday	17:30-20:35	<ul> <li>1500m T54: round 1</li> <li>Javelin F57: final</li> <li>400m T20: round 1</li> <li>Discus F11: final</li> <li>Discus F11: victory ceremony</li> <li>Shot Put F33: victory ceremony</li> <li>Shot Put F35: victory ceremony</li> <li>400m T44: final</li> <li>400m T44: final</li> <li>400m T44: victory ceremony</li> <li>4x100m T14: victory ceremony</li> <li>4x100m T42-47; victory ceremony</li> <li>4x100m T42-47; victory ceremony</li> <li>100m T34: final</li> <li>100m T34: victory ceremony</li> <li>200m T44: final</li> <li>200m T44: final</li> <li>200m T42-47; victory ceremony</li> <li>200m T44: final</li> </ul>	PATIO	110	90	70	8
13 SEP Tuesday	10:00-13:15	<ul> <li>400m T47: round 1</li> <li>Club Throw F32: final</li> <li>400m T37: victory ceremony</li> <li>400m T52: victory ceremony</li> <li>400m T52: victory ceremony</li> <li>Javelin F57: victory ceremony</li> <li>Jour T51: final</li> <li>100m T51: victory ceremony</li> <li>100m T51: victory ceremony</li> <li>200m T36: final</li> <li>200m T36: final</li> <li>200m T36: victory ceremony</li> <li>200m T36: final</li> <li>200m T36: victory ceremony</li> <li>200m T37: victory ceremony</li> <li>200m T36: victory ceremony</li> <li>200m T37: victory ceremony</li> <li>200m T20: victory ceremony</li> <li>31500m T20: victory ceremony</li> <li>31500m T20: victory ceremony</li> <li>31500m T20: victory ceremony</li> <li>31500m T20: victory ceremony</li> <li>31400m T11-13: round 1</li> <li>4100m T11-13: round 1</li> <li>400m T34: round 1</li> </ul>	PAT1	40	30	20	8
	17:30-20:40	© 400m T13: round 1         Davelin F54: final         © 400m T20: final         © 400m T20: victory ceremony         © Lub Throw F32: victory ceremony         © Javelin F46: final         © Javelin F46: final         © Javelin F46: rinal         © Shot Put F37: final         © Shot Put F37: final         © JS00m T54: final         © Joom T54: final         © Long Jump F12: final         © Joom T14: final         © Joom T14: final         © Joom T34: Victory Ceremony         © 200m T14: final         © Joom T34: Victory Ceremony         © 200m T14: final	PAT12	70	60	50	8

🕑 Men's event 🛛 🕲 Women's event 🎳 Victory Ceremony

Date	Session time	Session description	Session code	Price	e category B	(R\$) C	Ticket limit
	10:00-13:10	<ul> <li>\$000m T54: round 1</li> <li>\$shot Put F53: final</li> <li>100m T42: round 1</li> <li>\$shot Put F12: final</li> <li>\$shot Put F12: victory ceremony</li> <li>100m T35: final</li> <li>100m T35: victory ceremony</li> <li>Javelin F13: final</li> <li>Javelin F13: final</li> <li>Long Jump F37: victory ceremony</li> <li>Long Jump F37: victory ceremony</li> <li>Javelin F54: victory ceremony</li> <li>Javelin F54: victory ceremony</li> <li>800m T38: final</li> <li>400m T38: round 1</li> <li>200m T12: semi-finals</li> <li>400m T53-54: round 1</li> </ul>	PATI3	40	30	20	8
14 SEP Wednesday	17:30-20:30	<ul> <li>400m T11: round 1</li> <li>Shot Put F34: final</li> <li>Discus F52: final</li> <li>Shot Put F37: victory ceremony</li> <li>400m T34: final</li> <li>400m T34: victory ceremony</li> <li>800m T34: victory ceremony</li> <li>800m T34: victory ceremony</li> <li>800m T34: victory ceremony</li> <li>Chorg Jump F47: final</li> <li>Long Jump F47: final</li> <li>Long Jump F47: final</li> <li>400m T47: final</li> <li>400m T47: final</li> <li>400m T11-13: rictory ceremony</li> <li>800m T34: victory ceremony</li> <li>200m T34: victory ceremony</li> <li>200m T44: round 1</li> <li>200m T44: round 1</li> </ul>	PAT14	70	60	50	8
	10:00-13:05	<ul> <li>\$ 5000m T13: final</li> <li>\$ 5000m T13: victory ceremony</li> <li>\$ Discus F57: final</li> <li>\$ 400m T13: final</li> <li>\$ 400m T13: final</li> <li>\$ 400m T13: victory ceremony</li> <li>\$ Javelin F38: final</li> <li>\$ Javelin F38: victory ceremony</li> <li>\$ bot Put F34: victory ceremony</li> <li>\$ bot Put F34: victory ceremony</li> <li>\$ bot Put F34: victory ceremony</li> <li>\$ 400m T12: round 1</li> <li>\$ 400m T14: final</li> <li>\$ 400m T14: final</li> <li>\$ 400m T14: victory ceremony</li> <li>\$ 400m T14: final</li> <li>\$ 400m T34: victory ceremony</li> <li>\$ 400m T34: victory ceremony</li> <li>\$ 400m T34: victory ceremony</li> <li>\$ 400m T54: victory ceremony</li> <li>\$ 500m T54: victory ceremony</li> <li>\$ 1500m T52: victory ceremony</li> <li>\$ 1500m T151: victory ceremony</li> <li>\$ 1500m T11: round 1</li> </ul>	PATIS	40	30	20	8
15 SEP Thursday	17:30-20:30	<ul> <li>\$000m T54: final</li> <li>\$000m T54: victory ceremony</li> <li>Javelin F34: final</li> <li>Discus F41: final</li> <li>Discus F41: victory ceremony</li> <li>200m T47: round 1</li> <li>\$hot Put F35: rinal</li> <li>\$hot Put F35: victory ceremony</li> <li>200m T44: final</li> <li>200m T44: victory ceremony</li> <li>200m T44: victory ceremony</li> <li>200m T44: victory ceremony</li> <li>200m T14: final</li> <li>200m T11: final</li> <li>200m T11: final</li> <li>100m T12: victory ceremony</li> <li>100m T32: final</li> <li>100m T32: final</li> <li>100m T32: final</li> <li>100m T32: final</li> <li>800m T53: final</li> <li>800m T53: final</li> <li>800m T53: final</li> <li>4x100m T53-54: final</li> <li>4x100m T53: for y ceremony</li> <li>4x100m T51: round 1</li> <li>400m T51: round 1</li> <li>400m T51: round 1</li> </ul>	PATI6	70	60	50	8
<b>16 SEP</b> Friday	10:00-13:00	<ul> <li>400m T38: round 1</li> <li>Club Throw F51: final</li> <li>Shot Put F55: final</li> <li>400m T36: final</li> <li>400m T36: victory ceremony</li> <li>400m T37: victory ceremony</li> <li>400m T37: victory ceremony</li> <li>400m T37: victory ceremony</li> <li>500t Put F40: final</li> <li>Shot Put F40: final</li> <li>Long Jump F11: final</li> <li>Long Jump F11: victory ceremony</li> <li>200m T47: final</li> <li>1500m T20: final</li> <li>1500m T20: victory ceremony</li> <li>200m T47: final</li> <li>200m T47: final</li> <li>400m T37: victory ceremony</li> <li>400m T11: round 1</li> <li>4x400m T11: round 1</li> <li>4x400m T53-54: round 1</li> </ul>	PAT17	40	30	20	8

2 K		Sector develotion		Session	Price category (R\$)			Ticket
Date	Session time	Session description		code	А	В	¢	limit
<b>16 SEP</b> Friday	17:30-20:30	<ul> <li>400m T13: round 1</li> <li>Shot Put F33: final</li> <li>400m T11: semi-finals</li> <li>Shot Put F36: victory ceremony</li> <li>400m T11: final</li> <li>400m T11: final</li> <li>400m T11: victory ceremony</li> <li>400m T11: final</li> <li>Discus F44: nal</li> <li>Discus F44: victory ceremony</li> <li>Club Throw F51: victory ceremony</li> <li>Shot Put F53: victory ceremony</li> <li>Shot Put F53: victory ceremony</li> <li>800m T34: final</li> <li>800m T34: victory ceremony</li> <li>High Jump F47: final</li> <li>Fisom T46: victory ceremony</li> <li>200m T35: round 1</li> <li>200m T35-38: final</li> <li>4x100m T35-38: victory ceremony</li> <li>100m T54: round 1</li> </ul>	٢	PATI8	70.	60	50	8
	10:00-13:15	<ul> <li>800m T54: round 1</li> <li>Shot Put F57: final</li> <li>Shot Put F57: victory ceremony</li> <li>Discus F55: final</li> <li>Discus F55: round 1</li> <li>800m T33: round 1</li> <li>400m T32: semi-finals</li> <li>Long Jump F42: victory ceremony</li> <li>Shot Put F33: victory ceremony</li> <li>Shot Put F33: victory ceremony</li> <li>Shot Put F36: final</li> <li>400m T3: riound 1</li> <li>Shot Put F36: victory ceremony</li> <li>Shot Put F36: victory ceremony</li> <li>200m T51: victory ceremony</li> <li>200m T51: victory ceremony</li> <li>200m T51: victory ceremony</li> <li>200m T35: final</li> <li>200m T35: riound 1</li> <li>100m T52: final</li> <li>100m T54: semi-finals</li> <li>100m T44: round 1</li> </ul>	ě	ΡΑΤΙ9	40	30	20	8 -
<b>17 SEP</b> Saturday	17:30-20:30	<ul> <li>800m T36: final</li> <li>800m T36: victory ceremony</li> <li>Shot Put F32: final</li> <li>Shot Put F32: victory ceremony</li> <li>800m T53: final</li> <li>800m T54: victory ceremony</li> <li>800m T54: victory ceremony</li> <li>800m T54: victory ceremony</li> <li>Discus F38: final</li> <li>400m T38: final</li> <li>400m T38: final</li> <li>400m T38: victory ceremony</li> <li>400m T47: victory ceremony</li> <li>400m T12: victory ceremony</li> <li>400m T11: final</li> <li>200m T12: victory ceremony</li> <li>200m T12: victory ceremony</li> <li>400m T13: final</li> <li>500m T13: final</li> <li>500m T14: final</li> <li>1500m T14: victory ceremony</li> <li>100m T54: victory ceremony</li> <li>100m T42: final</li> <li>100m T42: final</li> <li>100m T44: final</li> <li>100m T44: final</li> <li>100m T44: victory ceremony</li> </ul>	ě	PAT20	70	60	50	8

🕑 Men's event 🛛 🕲 Women's event 🕈 Victory Ceremony



# SPECTATOR AREAS

# Athletics Marathon - Fort Copacabana

Date	Session time	Session description	Session code	Price category (R\$) A	Ticket limit
<b>18 SEP</b> Sunday	09:00-15:30	<ul> <li>Marathon, T12, and victory ceremony</li> <li>Marathon, T46, and victory ceremony</li> <li>Marathon, T12, and victory ceremony</li> <li>Marathon, T54, and victory ceremony</li> <li>Marathon, T54, and victory ceremony</li> </ul>	PAM01	10	8



Whether it be in individual, doubles or team competitions, the objective is the same: to throw coloured balls as close as possible to a white target ball, known as the jack. The winner is the competitor or team that lands most balls closest to the jack.

# ATHLETES

Boccia is designed for athletes with cerebral palsy or a severe impairment, such as muscular dystrophy, strokes and progressive motor dysfunction. Depending on the category, they can count on the help of an assistant to stabilise the chair or to hand the ball to the athlete.

# RULES

The toss of the coin defines who will use the red and who will use the blue balls. The player using red balls starts the match. Matches are divided into ends, and competitors have the right to six balls on each end. In individual and double events, there are four ends per contest, while team disputes are settled across six ends.

# How to get there

#### Carioca Arena 2 - Barra Zone

□ BRT Transolímpica and Transcarioca
 Centro Olímpico Station (west access)
 □ BRT Transcarioca - Rio 2 Station (east access)

Stephen McGuire of Great Britain in action during the mixed individual - BC4 semi-final at the London 2012 Paralympic Games

# STRATEGY

As well as being accessible to all, boccia is a sport that demands shrewd tactics. For Paralympic athletes, the discipline helps in the development of visual-motor capacity, the coordination of vision with body movement. In one simple move, the competitor can change the outcome of the match.

# SPECTATOR AREAS Carioca Arena 2





			Session	Price category (R\$)		Ticket	
Date	Session time	Session description	code	A	B	limit	
10 SEP	11:00-15:30	Image: Second	PBO01	20	10	12	
Saturday	17:00-20:00	Image: Second system	PBO02	20	10	12	
11 SEP	11:00-14:00	Image: Second system       Image: Second system         Image: Second	PBO03	20	10	12	
Sunday	15:30-18:30	Image: Sector	PBO04	40	30	8	
12 SEP	11:00-16:00	Image: Second system       Pairs BC4: bronze medal match         Image: Second system       Pairs BC1/BC2: bronze medal match         Image: Second system       Image: Second system         Image: Second system       Seco	PBO05	50	40	8	
Monday	17:30-21:30	Image: Second system       Pairs BC3: gold medal match         Image: Second system       Image: Second system         Image:	PBO06	50	40	8	
13 SEP	10:00-14:30	Individual BC3: seed matches         Individual BC2: seed matches         Individual BC2: seed matches         Individual BC1: seed matches	PBO07	20	10	12	
Tuesday	16:00-20:30	Individual BC4: seed matches         Individual BC3: seed matches         Individual BC3: seed matches         Individual BC2: seed matches	PBO08	20	10	12	
14 SEP	10:00-14:30	Individual BC1: seed matches Individual BC4: seed matches Individual BC3: seed matches	PBO09	20	10	12	
Wednesday	16:00-20:00	Individual BC2: seed matches         Individual BC1: seed matches         Individual BC4: seed matches	PBO10	20	10	12	
15 SEP	10:00-14:30	Individual BC3: quarter-finals     To individual BC1: quarter-finals     Individual BC1: quarter-finals     Individual BC4: quarter-finals     Individual BC2: quarter-finals	PBO11	20	10	12	
Thursday	16:00-19:00	Individual BC1: semi-finals         Individual BC3: semi-finals         Individual BC2: semi-finals         Individual BC2: semi-finals         Individual BC4: semi-finals	PBO12	40	30	8	
16 SEP	10:00-14:10	Individual BC1: bronze medal match         Individual BC3: bronze medal match         Individual BC3: bronze medal match         Individual BC4: bronze medal match         Individual BC4: gold medal match         Individual BC1: gold medal match         Individual BC1: victory ceremony	PBO13	50	40	8	
Friday	15:30-20:30	Individual BC2: gold medal match         Individual BC2: victory ceremony         Individual BC3: gold medal match         Individual BC3: victory ceremony         Individual BC4: victory ceremony         Individual BC4: victory ceremony	PBO14	50	40	8	

41

Fernando Rutino

anoe sprint athlete Fernando Rufino It the 2013 Canoe Sprint Tournament n São Paulo state



Canoe sprint will make its debut at the Rio 2016 Paralympic Games. The sport is recent and held its first World Championship in 2010, in Poland. For this reason, the discipline is still restricted to athletes with a physical-motor impairment.

#### **COMPETITION FORMAT**

Events are held on 200m courses, always in a straight line, and the winner is the athlete who completes the course in the quickest time. Paralympic Games events will begin with five heats, each with two boats. The winners of each heat will progress directly to the final, with the remaining boats going forward to the semi-finals. The best three boats in the semi-finals will progress to the final.

#### **TYPES OF BOAT**

Competitions are held only in kayaks, identified by the letter K.

#### How to get there

Lagoa Stadium - Copacabana Zone

- Metro Line 4 Jardim de Alah Station (deck area access)
- Metro Line 4 Antero de Quental Station
  (Lagoa Stadium access by Jockey Club)

# FUNCTIONAL CLASSES

There are three functional classes in paracanoe events: KL1 (3 points in total), KL2 (4-7 points) and KL3 (8-9 points). In the classification system, the athlete's legs and torso movements, as well as an evaluation on water, during the stroke, add points. The higher the score, the greater the athlete's functional potential.

# SPECTATOR AREAS Lagoa Stadium



# Canoe Sprint

Date Session tim	Session time	Session description	Session code	Price category (R\$)	Ticke
	ļ.		courc	A	
<b>14 SEP</b> Wednesday	09:00-11:45	<ul> <li>Single Kayak (K1) 200m KL1: Heats</li> <li>Single Kayak (K1) 200m KL1: Heats</li> <li>Single Kayak (K1) 200m KL2: Heats</li> <li>Single Kayak (K1) 200m KL2: Heats</li> <li>Single Kayak (K1) 200m KL3: Heats</li> <li>Single Kayak (K1) 200m KL3: Heats</li> </ul>	PCF01	20	12
15 SEP Thursday	09:00-11:45	<ul> <li>Single Kayak (K1) 200m KL1: Semi-finals</li> <li>Single Kayak (K1) 200m KL2: Semi-finals</li> <li>Single Kayak (K1) 200m KL2: Semi-finals</li> <li>Single Kayak (K1) 200m KL3: Finals</li> <li>Single Kayak (K1) 200m KL1: Finals</li> <li>Single Kayak (K1) 200m KL2: Victory Ceremony</li> <li>Single Kayak (K1) 200m KL3: Victory Ceremony</li> </ul>	PCF02	50	8

🔇 Men's event 🛛 Women's event 🥈 Victory Ceremony



Cycling is divided into two disciplines: road and track. As in traditional cycling, road events are longer and demand good tactics. In the velodrome, speed is the key factor.

#### **BICYCLE MODELS**

There are four types of bicycle, specific for each type of impairment. Functional classification is closely linked to the model used by the athletes. As well as traditional bicycles, there are tricycles, with two back wheels, for athletes with cerebral palsy. Handbikes are used by paraplegics and quadriplegics. Athletes with a visual impairment pedal a two-seater known as a tandem. The competitor is accompanied by a guide in the front seat, who indicates the direction.

# CODES

As in other sports, events are distinguished by a letter, which indicates the impairment, and a number, which assesses the degree of impairment. The letter "B" is used for blind athletes and "H" indicates athletes using handbikes. The letter "T" is for tricycles and "C" is for those pedalling tradicional bicycles.

# How to get there

#### Rio Olympic Velodrome - Barra Zone

□ BRT Transolímpica and Transcarioca Centro Olímpico Station (west access)
□ BRT Transcarioca - Rio 2 Station (east access)

#### ALESSANDRO ZANARDI

Alessandro Zanardi is all about speed. Two-time CART champion in the USA and former F1 pilot, the Italian suffered an accident in 2001, in a Grand Prix in Germany, and lost both legs. However, even that could not stop him from speeding along the track and going "all in" in another sport: Paralympic cycling. At the London 2012 Games, he won three medals: two gold (road and time-trial) and one silver (mixed relay).

Alessandro Zanardi of Italy competes in the men's individual H4 time-trial on day 7 of the London 2012 Paralympic Games



# Cycling Road - Pontal (TBD)

Date	Session time	Session description	Session code
<b>14 SEP</b> Wednesday	08:00-16:00	The competition schedule for this sport is in the process of being finalised so we are unable to show you sessions details at this time.	PCR01
<b>15 SEP</b> Thursday	08:00-16:00	The competition schedule for this sport is in the process of being finalised so we are unable to show you sessions details at this time.	PCR02
<b>16 SEP</b> Friday	08:00-16:00	The competition schedule for this sport is in the process of being finalised so we are unable to show you sessions details at this time.	PCR03
<b>17 SEP</b> Saturday	08:00-16:00	The competition schedule for this sport is in the process of being finalised so we are unable to show you sessions details at this time.	PCR04

🔮 Men's event 🛛 🕲 Women's event 🚳 Mixed event 🎳 Victory Ceremony



# Cycling Track - Rio Olympic Velodrome

				Session		ategory (\$)	Ticket
Date	Session time	Session description		code		B	limit
<b>08 SEP</b> Thursday	10:00-12:35	<ul> <li>Individual C1-3 Pursuit Qualifying</li> <li>Individual C4 Pursuit Qualifying</li> <li>Individual C5 Pursuit Qualifying</li> <li>Individual B Pursuit Qualifying</li> </ul>		PCT01	50	30	12
	16:30-18:15	<ul> <li>Individual C1-3 Pursuit Finals</li> <li>Individual C4 Pursuit Finals</li> <li>Individual C3 Pursuit Victory Ceremony</li> <li>Individual C5 Pursuit Finals</li> <li>Individual C4 Pursuit Victory Ceremony</li> <li>Individual C4 Pursuit Victory Ceremony</li> <li>Individual C5 Pursuit Victory Ceremony</li> <li>Individual C5 Pursuit Victory Ceremony</li> <li>Individual C5 Pursuit Victory Ceremony</li> </ul>	۲	PCT02	70	50	8
	10:00-12:55	<ul> <li>Individual B 1km Time Trial Finals</li> <li>Individual C1 Pursuit Qualifying</li> <li>Individual C1 Pursuit Qualifying</li> <li>Individual C2 Pursuit Qualifying</li> <li>Individual C2 Pursuit Qualifying</li> </ul>	ĕ	РСТ03	50	30	8
<b>09 SEP</b> Friday	16:30-19:30	<ul> <li>Individual C4-5 1km Time Trial Finals</li> <li>Individual C1 Pursuit Finals</li> <li>Individual C2 Fursuit Finals</li> <li>Individual C2 Pursuit Finals</li> <li>Individual C2 Pursuit Victory Ceremony</li> <li>Individual C3 Pursuit Victory Ceremony</li> </ul>	۲	PCT04	70	50	8
	10:00-12:45	<ul> <li>Individual C1-3 500m Time Trial Finals</li> <li>Individual C4 Pursuit Qualifying</li> <li>Individual C1-3 500m Time Trial Victory Ceremony</li> <li>Individual C5 Pursuit Qualifying</li> </ul>	8	PCT05	50	30	8
<b>10 SEP</b> Saturday	16:30-19:50	<ul> <li>Individual C1-3 1km Time Trial Finals</li> <li>Individual C4-5 500m Time Trial Finals</li> <li>Individual C1-3 1km Time Trial Victory Ceremony</li> <li>Individual C4 Purcuit Finals</li> </ul>	PCT06	70	50	8	
<b>11 SEP</b> Sunday	10:00-13:30	<ul> <li>Individual B Pursuit Qualifying</li> <li>C1-5 Team Sprint Qualifying</li> <li>Individual B Ikm Time Trial Finals</li> <li>Individual B Pursuit Finals</li> <li>Individual B Ikm Time Trial Victory Ceremony</li> <li>C1-5 Team Sprint Finals</li> <li>Individual B Pursuit Victory Ceremony</li> <li>C1-5 Team Sprint Victory Ceremony</li> </ul>	۲	PCT07	50	30	8

🛿 Men's event 🛛 🕲 Women's event 🚳 Mixed event 🥈 Victory Ceremony



The sport grew as a form of physical and social rehabilitation for people with an impairment. It has now developed into a highly respected discipline worldwide and is keenly contested by athletes with various impairments. Only dressage is part of the programme, and, just like at the Olympic Games, men and women compete together.

# ADAPTATIONS

Dressage at the Paralympic Games is the same as its Olympic counterpart. The main difference is that athletes can use "compensating aids" to assist them in controlling the horse or completing the test where their impairment makes it challenging for them. For example, some athletes use adapted saddles if they have a limb missing, or have someone call out the markers if they are visually impaired.

# MEDALS FOR ALL

It is not only the rider who receives a medal for finishing the competition in the top three. The horse is also rewarded.

# How to get there

Olympic Equestrian Centre - Deodoro Zone

- 🚽 Rail (Supervia) Magalhães Bastos Station
- 😔 Rail (Supervia) Vila Militar Station
- 🕞 BRT Transolímpica Magalhães Bastos Station
- BRT Transolímpica Vila Militar Station

Sophie Wells of Great Britain during the dressage individual championship test grade - IV on day 4 of the London 2012 Paralym<u>pic Games</u>

### CLASSIFICATION

Athletes are divided into five categories, known as grades. The lower the grade number, the greater the impairment:

Grade Ia and Ib: mainly wheelchair users, poor torso balance and/or impairment of all four limbs or no torso balance and good upper limb function


Grade II: mainly wheelchair users, or severe locomotor impairment involving torso with good upper limb function, those with severe arm impairment and slight leg impairment or severe unilateral impairment

Grade III: usually able to walk without support. Moderate unilateral impairment or moderate impairment in four limbs, severe arm impairment. Total or severe visual impairment.

Grade IV: impairment in one or two limbs, or some visual impairment



# SPECTATOR AREAS Olympic Equestrian Centre



Date	Session time	Session description	Session	Price category (R\$)	Ticket
			code	A	limit
<b>11 SEP</b> Sunday	10:00-16:55	CO Team Test: Grade III CO Team Test: Grade Ib	PEQ01	20	12
<b>12 SEP</b> Monday	10:00-16:45	Com Team Test: Grade IV Com Team Test: Grade la	PEQ02	20	12
<b>13 SEP</b> Tuesday	10:00-17:25	Construction Team Test: Grade II Construction Test: Grade III Construction Test: Grade II victory ceremony	PEQ03	30	8
<b>14 SEP</b> Wednesday	10:00-17:20	Individual Championship Test: Grade IV     Victory ceremony     Individual Championship Test: Grade IV     Victory ceremony     Individual Championship Test: Grade Ib     Individual Championship Test: Grade Ib victory ceremony	PEQ04	30	8
<b>15 SEP</b> Thursday	10:00-17:10	တာ Individual Championship Test: Grade II ကာ Individual Championship Test: Grade II, victory ceremony တာ Individual Championship Test: Grade la တာ Individual Championship Test: Grade la victory ceremony	PEQ05	30	8
<b>16 SEP</b> Friday	09:00-17:20	<ul> <li>Individual Freestyle Test: Grade III</li> <li>Individual Freestyle Test: Grade IV</li> <li>Individual Freestyle Test: Grade II: victory ceremony</li> <li>Individual Freestyle Test: Grade II: victory ceremony</li> <li>Individual Freestyle Test: Grade Ib</li> <li>Individual Freestyle Test: Grade Ib</li> <li>Individual Freestyle Test: Grade Ib</li> <li>Individual Freestyle Test: Grade II</li> <li>Individual Freestyle Test: Grade II: victory ceremony</li> <li>Individual Freestyle Test: Grade I: victory ceremony</li> <li>Individual Freestyle Test: Grade I: victory ceremony</li> <li>Individual Freestyle Test: Grade I: victory ceremony</li> </ul>	PEQ06	30	8

🐲 Mixed event 🎳 Victory Ceremony



The name of the sport makes it clear: a football team with five players. The discipline is designed for athletes who are completely blind (except for the goalkeeper, who is fully sighted), and the ball contains internal bells so that the players can locate it more easily. Only men compete in this sport.

# THE GUIDE

There can be verbal orientation, but only by three different people: the guides, also known as callers, the goalkeepers and the coaches. The guide stands behind the opponent's goal in the offensive third of the pitch, indicating the creation of moves and the direction of the goal. In dead ball situations, the guide hits the goalposts with a metallic object to indicate the position of the goal. The goalkeeper stands in the defensive third of the pitch and directs the team's defence regarding their positioning in order to mark the opposition. Finally, the coach stands in the central area. Each can guide the players depending on where the ball is during the match.

# How to get there

#### Olympic Tennis Centre - Barra Zone

□ BRT Transolímpica and Transcarioca Centro Olímpico Station (west access)
□ BRT Transcarioca - Rio 2 Station (east access)

# RULES

The match has two halves of 25 minutes each with a 10-minute break. All athletes must use blindfolds, which cannot be touched by the opponents under any circumstances. Should this happen, a foul is called. Five infractions will result in the dismissal of the athlete, who is substituted. Although the players are considered blind (with up to five per cent vision in their best eye), some might see figures or shadows and they could have an advantage over others that have no perception at all. Another difference is the absence of sidelines, replaced by two 1.2m-high acrylic or wood lateral barriers, reducing the number of interruptions during the match.

# FAN SUPPORT

During the match, fans must remain in absolute silence. Only this way can the athletes hear the coaches and the guides' instructions and, most importantly, the ball's whistles. The exception is when a goal is scored, and the public is allowed to celebrate.



Jeferson da Conceicao Goncalves of Brazil (green) goes past the French midfield in the final at the London 2012 Paralympic Games

# SPECTATOR AREAS Olympic Tennis Centre





Date	Session time		Session	Price category (R\$)		Ticket
Jate	Session time		code	A	в	limit
09 SEP Friday	09:00-12:00	Preliminaries (2 matches)	PFB01	50	30	12
	16:00-17:00	OPreliminaries (1 match)	PFB02	50	30	12
	20:00-21:00	OPreliminaries (1 match)	PFB03	50	30	12
	09:00-12:00	OPreliminaries (2 matches)	PFB04	50	30	12
11 SEP Sunday	16:00-17:00	Ø Preliminaries (1 match)	PFB05	50	30	12
	20:00-21:00	Ø Preliminaries (1 match)	PFB06	50	30	12
	09:00-12:00	Preliminaries (2 matches)	PFB07	50	30	12
<b>13 SEP</b> Tuesday	16:00-17:00	O Preliminaries (1 match)	PFB08	50	30	12
	20:00-21:00	O Preliminaries (1 match)	PFB09	50	30	12
	09:00-12:00	<ul> <li>5-6 Classification (1 match)</li> <li>7-8 Classification (1 match)</li> </ul>	PFB10	50	30	12
<b>15 SEP</b> Thursday	16:00-17:00	OPreliminaries (1 match)	PFB11	70	50	8
	20:00-21:00	OPreliminaries (1 match)	PFB12	70	50	8
17 CED	14:00-15:00	🕼 Bronze Medal Match (1 match)	PFB13	70	50	8
17 SEP Saturday	17:00-18:30	Gold Medal Match (1 match)     Victory Ceremony	PFB14	110	90	8

🛛 Men's event 🕈 Victory Ceremony



Six outfield players and a goalkeeper, as well as seven substitutes, make a 7-a-side football team. The sport is practised by men only, all with cerebral palsy.

#### RULES

Matches last one hour, divided into two halves of 30 minutes, with a 15-minute interval. There is no offside, and throw-ins can also be made with one hand only by rolling the ball into the field of play. Pitch dimensions are smaller than a traditional football pitch: 75m x 55m.

# TEAM BUILDING

Players are classified according to the level of their physical impairment. The scale goes from 5 to 8, and the smaller the class, the greater the impairment. Each team should have at least one athlete from classes 5 or 6, and at most one from class 8 in the field of play. Goalkeepers are usually from classes 5 or 6, with more limited motor skills.

# MULTI-MEDALLISTS

Part of the Paralympic programme since New York 1984, football 7-a-side has three European countries as its principal medallists: the Netherlands (three-time champions between 1988 and 1996), Russia (gold in 2000 and 2012) and Ukraine (twotime champions in 2004 and 2008). Recently, Brazil and Iran have tried to threaten these countries' supremacy. The Brazilians won bronze in 2000 and silver in 2004, while the Iranians have finished third in the last two editions of the Games.

# How to get there

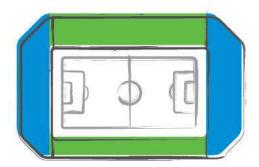
#### Deodoro Stadium - Deodoro Zone

- 🛱 Rail (SuperVia) Magalhães Bastos Station
- 😔 Rail (Supervia) Vila Militar Station
- BRT Transolímpica Magalhães Bastos Station
- BRT Transolímpica- Vila Militar Station

Ibz Diallo of Great Britain is put under pressure by Matias Fernandez Romano (L) and Fabio Coria (R) of Argentina at the London 2012 Paralympic Games



# SPECTATOR AREAS Deodoro Stadium



Date	Saccion time	I Section time I Section description	Session	Price category (R\$)		Ticket
Date	Session time		code	A	В	limiț
	10:00-11:15	OPreliminaries (1 match)	PFT01	30	20	12
<b>08 SEP</b> Thursday	14:00-17:30	Preliminaries (2 matches)	PFT02	30	20	12
	19:00-20:15	O Preliminaries (1 match)	PFT03	30	20	12
	10:00-11:15	OPreliminaries (1 match)	PFT04	30	20	12
10 SEP Saturday	14:00-17:30	OPreliminaries (2 matches)	PFT05	30	20	12
	19:00-20:15	OPreliminaries (1 match)	PFT06	30	20	12
	10:00-11:15	OPreliminaries (1 match)	PFT07	30	20	12
12 SEP Monday	14:00-17:30	OPreliminaries (2 matches)	PFT08	30	20	12
	19:00-20:15	OPreliminaries (1 match)	PFT09	30	20	12
	10:00-11:15	Semi-final (1 match)	PFT10	50	40	8
<b>14 SEP</b> Wednesday	14:00-17:30	<ul> <li>7-8 Classification (1 match)</li> <li>5-6 Classification (1 match)</li> </ul>	PFT11	30	20	12
	19:00-20:15	Semi-final (1 match)	PFT12	50	40	8
16 SEP	14:00-15:15	Bronze Medal Match (1 match)	PFT13	50	40	8
Friday		Gold Medal Match (1 match) Victory Ceremon	PFT14	60	50	8

🕥 Men's event 🕈 Victory Ceremony



A sport developed exclusively for people with a visual impairment, goalball requires good hearing and spatial orientation skills. The ball contains internal bells that permit tracking. The court lines are placed over a thin cord athletes can use to guide themselves on the court. As an auditory sport, silence in the stands is required throughout most of the match. However, the crowd may cheer when a goal is scored.

#### UNDERSTANDING THE GAME

Each team consists of three starters and three reserves, all blindfolded. The match is divided into two 12-minute halves with a three-minute break. The athletes throw the ball towards the opposite goal trying to score as many times as possible. Throws must touch certain areas of the court, which is the same size as a volleyball court: 18m in length and 9m in width.

#### **ATHLETE POSITIONS**

Players are at the same time attackers and defenders. Therefore, their objetive is to score. The goal is as wide as the court (9m x 1.3m high). Consequently, athletes of one team line up in three areas that they should defend: left wing, right wing and central position. There is no contact between opponents, for the safety of the players, and strength in attack is a necessity, as the ball weighs 1.25kg.

#### How to get there

Future Arena - Barra Zone

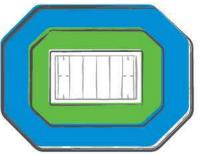
BRT Transolímpica and Transcarioca Centro Olímpico Station (west access)

BRT Transcarioca - Rio 2 Station (east access)

### REFEREEING

Besides the whistle, referees have the role of explaining to the athletes what is happening during the match. The 11 officials are fundamental to the dynamics of the game. The two main referees are responsible for conducting the match, through different whistles and verbal commands. The four goal judges that stand next to the posts are responsible for putting the ball into play, for guiding athletes that have been substituted, assisting in the determination of goals, and they also help with court maintenance. The table officials control the match's general timing, each team's possession time, substitutions and official time out requests and maintain a record of scoring.

Leomon Moreno da Silva and Jose Roberto Ferreira de Oliveira of Brazil block the ball during the men's team goalball final on day 9 of the London 2012 Paralympic Games SPECTATOR AREAS Future Arena





Date	Session time Session description	Session description	Session	Price category (R\$)		Ticke
Date			code		В	limit
	09:00-11:15	Ø Preliminaries (1 match) Ø Preliminaries (1 match)	PGB01	20	10	12
<b>08 SEP</b> Thursday	13:15-15:30	OPreliminaries (1 match) Preliminaries (1 match)	PGB02	20	10	12
	17:30-19:45	<ul> <li>Preliminaries (1 match)</li> <li>Preliminaries (1 match)</li> </ul>	PGB03	20	10	12
	09:00-11:15	OPreliminaries (1 match) Preliminaries (1 match)	PGB04	20	10	12
<b>09 SEP</b> Friday	13:15-15:30	Preliminaries (1 match)     Preliminaries (1 match)	PGB05	20	10	12
	17:30-19:45	Preliminaries (1 match)     Preliminaries (1 match)	PGB06	20	10	2
	09:00-11:15	Ø Preliminaries (1 match) Ø Preliminaries (1 match)	PGB07	20	10	12
10 SEP Saturday	13:15-15:30	Ø Preliminaries (1 match) Ø Preliminaries (1 match)	PGB08	20	10	12
	17:30-19:45	Preliminaries (1 match)     Preliminaries (1 match)	PGB09	20	10	12
	09:00-11:15	Ø Preliminaries (1 match) Ø Preliminaries (1 match)	PGB10	20	10	12
11 SEP Sunday	13:15-15:30	<ul> <li>Preliminaries (1 match)</li> <li>Preliminaries (1 match)</li> </ul>	PGB11	20	10	12
	17:30-19:45	<ul> <li>Preliminaries (1 match)</li> <li>Preliminaries (1 match)</li> </ul>	PGB12	20	10	12
	09:00-12:30	<ul> <li>Preliminaries (2 matches)</li> <li>Preliminaries (1 match)</li> </ul>	PGB13	20	10	12
12 SEP Monday	14:15-16:30	Ø Preliminaries (1 match) Ø Preliminaries (1 match)	PGB14	20	10	12
	18:15-21:45	<ul> <li>Preliminaries (2 matches)</li> <li>Preliminaries (1 match)</li> </ul>	PGB15	20	10	12
	09:00-12:30	<ul> <li>Preliminaries (2 matches)</li> <li>Preliminaries (1 match)</li> </ul>	PGB16	20	10	12
<b>13 SEP</b> Tuesday	14:15-16:30	Preliminaries (1 match)     Preliminaries (1 match)	PGB17	20	10	12
	18:15-21:45	<ul> <li>Preliminaries (2 matches)</li> <li>Preliminaries (1 match)</li> </ul>	PGB18	20	10	12
	09:00-13:00	<ul> <li>Quarter-Finals (2 matches)</li> <li>Quarter-Final (1 match)</li> </ul>	PGB19	30	20	12
<b>14 SEP</b> Wednesday	14:45-17:15	Ouarter-final (2 matches)	PGB20	30	20	12
	19:00-23:00	Ø Quarter-final (2 matches) Ø Quarter-final (1 match)	PGB21	30	20	12
15 SEP	13:30-16:00	<ul> <li>Semi-final (1 match)</li> <li>Semi-final (1 match)</li> </ul>	PGB22	40	30	8
Thursday	18:30-21:00	<ul> <li>Semi-final (1 match)</li> <li>Semi-final (1 match)</li> </ul>	PGB23	40	30	8
	13:30-16:00	<ul> <li>Bronze medal match (1 match)</li> <li>Bronze medal match (1 match)</li> </ul>	PGB24	40	30	8
<b>16 SEP</b> Friday	18:30-21:55	Gold medal match (1 match)     Victory ceremony     Gold medal match (1 match)     Victory ceremony     Victory ceremony	PGB25	50	40	8

53



The only martial art to be part of the programme, only those with a visual impairment can compete. Therefore, classification is not decided by functional criteria, but by medical criteria.

# CLASSIFICATION

Athletes are divided into three classes, all beginning with the letter B:

B1 – completely blind. The athlete can perceive light, but is incapable of identifying any object or person

B2 – visual field below 5 degrees. Athletes can perceive figures and recognise shapes

B3 – visual field between 5 and 20 degrees, which means that the competitor is capable of perceiving images

#### **REFEREE'S ROLE**

The referee only begins the contest when the two athletes are holding each other's judogi (judo clothes). The main role is to maintain contact between the competitors. If the pair are not in contact, the fight is stopped.

### How to get there

Carioca Arena 3 - Barra Zone

- BRT Transolímpica and Transcarioca Centro Olímpico Station (west access)
- BRT Transcarioca Rio 2 Station (east access)



Myles Porter of the United States (blue) and Vladimir Fedin of Russia (white) compete in the -100 kg category on day 3 of the London 2012 Paralympic Games

# LEARNING TO FALL

One of the biggest benefits of Paralympic judo is teaching the athletes to fall properly. As judo helps them move and position themselves correctly, the athletes manage to avoid accidents in everyday life.

# SPECTATOR AREAS Carioca Arena 3





			Session		ategory (\$)	Ticket
Date	Session time	Session description	code	A	В	limit
08 SEP	10:00-12:30	<ul> <li>-48kg: preliminaries</li> <li>-48kg: quarter-finals</li> <li>-48kg: repechage</li> <li>-48kg: semi-finals</li> <li>-60kg: preliminaries</li> <li>-60kg: repechage</li> <li>-60kg: semi-finals</li> <li>-52kg: quarter-finals</li> <li>-52kg: quarter-finals</li> <li>-52kg: quarter-finals</li> <li>-52kg: quarter-finals</li> <li>-52kg: semi-finals</li> <li>-52kg: repechage</li> <li>-52kg: quarter-finals</li> <li>-66kg: preliminaries</li> <li>-66kg: quarter-finals</li> <li>-66kg: semi-finals</li> </ul>	PIU01	50	30	12
Thursday	15:30-17:55	<ul> <li>-48kg: bronze medal contest A</li> <li>-48kg: bronze medal contest B</li> <li>-48kg: gold medal contest B</li> <li>-60kg: bronze medal contest A</li> <li>-60kg: bronze medal contest B</li> <li>-60kg: gold medal contest B</li> <li>-48kg: victory ceremony</li> <li>-52kg: bronze medal contest B</li> <li>-52kg: gold medal contest B</li> <li>-52kg: gold medal contest A</li> <li>-60kg: bronze medal contest A</li> <li>-60kg: bronze medal contest A</li> <li>-66kg: bronze medal contest B</li> <li>-66kg: gold medal contest B</li> <li>-66kg: bronze medal contest A</li> <li>-66kg: bronze medal contest B</li> <li>-66kg: bronze medal contest A</li> <li>-66kg: victory ceremony</li> <li>-66kg: victory ceremony</li> <li>-66kg: victory ceremony</li> </ul>	PJU02	70	50	8
09 SEP	10:00-12:30	<ul> <li>57kg: preliminaries</li> <li>-57kg: quarter-finals</li> <li>-57kg: repechage</li> <li>-57kg: semi-finals</li> <li>-73kg: preliminaries</li> <li>-73kg: repechage</li> <li>73kg: semi-finals</li> <li>-63kg: preliminaries</li> <li>-63kg: reperhage</li> <li>-63kg: preliminaries</li> <li>-81kg: preliminaries</li> <li>-81kg: semi-finals</li> <li>-81kg: semi-finals</li> </ul>	PJU03	50	30	12
Friday	15:30-17:55	<ul> <li>57kg: bronze medal contest A</li> <li>57kg: bronze medal contest B</li> <li>57kg: gold medal contest B</li> <li>57kg: gold medal contest A</li> <li>73kg: bronze medal contest B</li> <li>73kg: gold medal contest B</li> <li>73kg: gold medal contest A</li> <li>57kg: victory ceremony</li> <li>63kg: gold medal contest B</li> <li>63kg: gold medal contest B</li> <li>63kg: bronze medal contest B</li> <li>63kg: bronze medal contest A</li> <li>81kg: bronze medal contest B</li> <li>63kg: gold medal contest A</li> <li>81kg: gold medal contest B</li> <li>63kg: bronze medal contest A</li> <li>81kg: gold medal contest B</li> <li>63kg: victory ceremony</li> <li>63kg: bronze medal contest A</li> <li>81kg: gold medal contest B</li> <li>63kg: victory ceremony</li> </ul>	PIU04	70	50	8
10 SEP	10:00-13:30	<ul> <li>70kg: preliminaries</li> <li>70kg: quarter-finals</li> <li>70kg: repechage</li> <li>70kg: semi-finals</li> <li>90kg: preliminaries</li> <li>90kg: repechage</li> <li>90kg: semi-finals</li> <li>90kg: preliminaries</li> <li>70kg: preliminaries</li> <li>70kg: quarter-finals</li> <li>70kg: semi-finals</li> <li>70kg: semi-finals</li> <li>100kg: repechage</li> <li>100kg: repeinses</li> <li>100kg: semi-finals</li> <li>100kg: semi-finals</li> <li>100kg: semi-finals</li> <li>100kg: repeinses</li> <li>100kg: repeinses</li> <li>100kg: semi-finals</li> </ul>	PJU05	50	30	12
Saturday	15:30-18:35	<ul> <li>•70kg: bronze medal contest A</li> <li>•70kg: bronze medal contest B</li> <li>•70kg: gold medal contest A</li> <li>•90kg: bronze medal contest A</li> <li>•90kg: bronze medal contest B</li> <li>•90kg: gold medal contest B</li> <li>•90kg: bronze medal contest A</li> <li>•70 victory ceremony</li> <li>•70kg: bronze medal contest B</li> <li>•70kg: bronze medal contest B</li> <li>•70kg: bronze medal contest A</li> <li>•100kg: bronze medal contest A</li> <li>•100kg: bronze medal contest B</li> <li>•100kg: bronze medal contest A</li> <li>•100kg: bronze medal contest B</li> <li>•100kg: bronze medal contest A</li> <li>•100kg: bronze medal contest B</li> <li>•100kg: victory ceremony</li> </ul>	P1U06	70	50	8

Powerlifting

IPC powerlifting has only one sport class, meaning that athletes must meet minimum eligibility criteria to be allowed to compete. Impairment types include hypertonia, ataxia, athetosis, limb deficiency, impaired passive range of movement, impaired muscle power, leg length difference and short stature combined with another impairment.

# RULES

Athletes can compete in the sport from the age of 14, however they are first required to attend international classification to determine their (impairment) eligibility. Then they are assessed to ensure they are capable of performing the bench press safely and according to the technical rules by which they will be judged.

#### COMPETITION

Athletes lie supine (on their backs) on the bench and can opt to be secured by one or two bench straps. They then have the choice of using one or two spotter loaders to assist them in removing the bar from the rack. Once the athlete is considered in absolute control of the bar, the chief referee gives the start command, and the athlete performs the lift. Each athlete has three attempts during the actual competition and can request a fourth attempt for world record purposes only, which is offered at the discretion of the jury and/or technical delegate. An occasional fourth attempt will not be considered as the best lift nor affect overall ranking in the competition.

The winner of the competition is the athlete who lifts the greatest weight within their respective bodyweight category. In the event of a tie, the winner is the athlete who weighs the least. If both athletes weigh the same, they will return to the scales to reweigh and the lightest lifter will be named the winner. Should their bodyweight remain equal following the reweigh, both lifters will be awarded the same ranking and the next athlete will drop a position.

> Zoe Newson of Great Britain competes on her way to winning the bronze medal in the women's 40kg powerlifting on day 1 of the London 2012 Paralympic Games

# How to get there

Riocentro - Pavilion 2 - Barra Zone

□ BRT Transolímpica and Transcarioca Centro Olímpico Station (west access)
□ BRT Transolímpica - Riocentro 1 Station

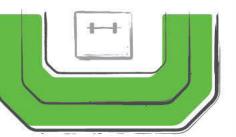
# ASSISTANCE

Athletes can enter the field of play on their own or choose to be accompanied by a coach, who assists the athlete in correctly positioning themselves on the bench and ensure the bench straps (if chosen) are securely fastened around the athlete's legs on the bench, to assist their stability and balance. The coach can also command the chief spotter loader how to assist the athlete in removing the bar from the rack or to move away from the bar if assistance is not required. The athlete has two minutes to start the lift from the time their name is announced, and then the spotter loaders can help return the bar to the racks once the chief referee has given the command to do so. The coach can also assist the athlete in getting off the bench before helping or directing the athlete back to the warm-up area.



SPECTATOR AREAS Riocentro - Pavilion 2





Date	Session time	Session description	Session code	Price category (R\$) A	Ticke limit
08 SEP	13:00-14:30	♥ -49kg ♥ -49kg: victory ceremony	PPO01	10	8
Thursday	16:00-17:30	🕲 -41kg 🕲 -41kg: victory ceremony	PPO02	10	8
	10:00-11:30	🕲 -45kg 🕲 -45kg: victory ceremony	PPO03	10	8
<b>09 SEP</b> Friday	13:00-14:30	🔮 -54kg 📽 -54kg: victory ceremony	PPO04	10	8
	16:00-17:30	<ul> <li>G -59kg</li> <li>G -59kg: victory ceremony</li> </ul>	PPO05	10	8
	10:00-11:30	🕲 -50kg D -50kg: victory ceremony	PPO06	10	8
<b>10 SEP</b> Saturday	13:00-14:30	9 -55kg 9 -55kg: victory ceremony	PPO07	10	8
	16:00-17:30	🖉 -65kg 😨 -65kg: victory ceremony	PPO08	10	8
	10:00-11:30	🕲 -61kg 🕲 -61kg: victory ceremony	PPO09	10	8
<b>11 SEP</b> Sunday	13:00-14:30	Image: Contract of the second seco	PPO10	10	8
	16:00-17:30	© -67kg © -67kg: victory ceremony	PPO11	10	8
	10:00-11:30	🕲 -73kg 🕲 -73kg: victory ceremony	PPO12	10	8
12 SEP Monday	13:00-14:30	🕲 -79kg 🕲 -79kg: victory ceremony	PPO13	10	8
	16:00-17:30	🖉 -80kg 🖉 -80kg: victory ceremony	PPO14	10	8
	10:00-11:30	🖉 -88kg 😨 -88kg: victory ceremony	PPO15	10	8
<b>13 SEP</b> Tuesday	13:00-14:30	🕲 -86kg 🕲 -86kg: victory ceremony	PPO16	10	8
	16:00-17:30	🕲 -97kg 🕲 -97kg: victory ceremony	PPO17	10	8
	10:00-11:30	🕲 -107kg 🕲 -107kg: victory ceremony	PPO18	10	8
<b>14 SEP</b> Wednesday	13:00-14:30	🕲 +86kg 🕲 +86kg: victory ceremony	PPO19	10	8
	16:00-17:30	♥ +107kg ♥ +107kg: victory ceremony	PPO20	10	8

5



Included in the Paralympic programme at Beijing 2008, the sport is commonly known as adapted rowing. The equipment is modified so that the athlete is at complete ease.

#### **EVENTS**

Regardless of the category, competitions are always contested across 1,000m. Crews can be composed of one, two or four athletes, depending on the event.

#### HELMSMAN

As in other disciplines, athletes count on the help of a guide. In the case of rowing, it is the helmsman (exclusive to some events). They are responsible for directing the vessel, and do not necessarily suffer from an impairment.

#### CATEGORIES

There are three Paralympic categories:

A – for athletes with an impairment in the torso and legs, whose mobility is restricted to shoulders and arms (individual competition);

TA – designed for those with amputations to the lower limbs, who can make movements with the torso and arms. Event staged in pairs, formed by a man and a woman;

LTA – athletes with a visual impairment who use the legs, torso and arms in the rowing movement. The vessel is crewed by four members, two men and two women.

# How to get there


#### Lagoa Stadium - Copacabana Zone

- Metro Line 4 Jardim de Alah Station (deck area access)
- Metro Line 4 Antero de Quental Station (Lagoa Stadium access by Jockey Club)



The Great Britain Paralympic squad in action





Date Session time	Cordon decementar	Session	Price category (R\$)	Ticket	
Date	Session time	Session description	code	A	llmit
<b>09 SEP</b> Friday	08:30-11:10	© Single Sculls - ASW1x Heats © Single Sculls - ASM1x Heats © Double Sculls - TAMix2x Heats © Coxed Four - LTAMix4+ Heats	PRO01	20	12
<b>10 SEP</b> Saturday	08:30-11:10	<ul> <li>Single Sculls - ASW1x Repechages</li> <li>Single Sculls - ASM1x Repechages</li> <li>Double Sculls - TAMix2x Repechages</li> <li>Coxed Four - LTAMix2+ Repechages</li> </ul>	PRO02	20	12
<b>11 SEP</b> Sunday	08:30-11:30	<ul> <li>Single Sculls - ASW1x Final B</li> <li>Single Sculls - ASW1x Final B</li> <li>Double Sculls - TAMix2x Final B</li> <li>Single Sculls - ASW1x Final A</li> <li>Single Sculls - ASW1x Final A</li> <li>Single Sculls - ASW1x Medal ceremony</li> <li>Coxed Four - LTAMix4+ Final A</li> <li>Single Sculls - ASM1x Medal ceremony</li> <li>Coxed Four - LTAMix4+ Final A</li> <li>Coxed Four - LTAMix4+ Final A</li> <li>Coxed Four - LTAMix4+ Medal ceremony</li> <li>Coxed Four - LTAMix4+ Medal ceremony</li> <li>Coxed Four - LTAMix4+ Medal ceremony</li> </ul>	PRO03	40	8



Designed for athletes with a visual impairment or loco-motor problems, Paralympic sailing uses a functional classification analysis system based on stability, hand function, mobility and vision. The discipline counts on three types of vessel.

### BOATS

There are three types of boat:

2.4mR – manned by a single athlete, who has minimal impairments;

SKUD-18 – crewed by two paraplegic athletes, one of whom must be a woman;

Sonar – class for three athletes. Each one receives a point score between 1 and 7, according to the degree of impairment. The total sum of their points cannot exceed 12.

# MIXED COMPETITIONS

Paralympic sailing does not divide competitions by gender. Even in class 2.4mR, in which the vessel is crewed by just one athlete, men and women compete together. At London 2012, Brit Helena Lucas did not let the fact she was the only woman in the 2.4mR category hold her back, overcoming her 15 opponents to take the gold medal.

# How to get there

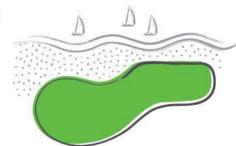
Marina da Glória - Copacabana Zone @ Metro Line 1 and 2 - Catete Station

# MAIN MEDALLIST

Sailing officially became part of the Paralympic programme at Sydney 2000, having been a demonstration event at Atlanta 1996. As of today, only one athlete has won three Paralympic medals: German Jens Kroker, in the Sonar category, won gold at Beijing 2008, and silver at Sydney 2000 and London 2012.

Great Britain compete in the mixed sonar sailing during the Athens 2004 Paralympic Games

# SPECTATOR AREAS Marina da Glória





Date Session time	Corcion timo	Session description	Session	Price category (R\$)	Ticket
Date	Session time	Session description	code		limit
<b>12 SEP</b> Monday	13:00-16:00	<ul> <li>Two-Person Keelboat, SKUD18: 2 races</li> <li>Single-Person Keelboat, 2.4mR: 2 races</li> <li>Three-Person Keelboat, Sonar: 2 races</li> </ul>	PSA01	10	12
<b>13 SEP</b> Tuesday	13:00-16:00	<ul> <li>Two-Person Keelboat, SKUD18: 2 races</li> <li>Single-Person Keelboat, 2.4mR: 2 races</li> <li>Three-Person Keelboat, Sonar: 2 races</li> </ul>	PSA02	10	12
<b>14 SEP</b> Wednesday	13:00-16:00	<ul> <li>Two-Person Keelboat, SKUD18: 2 races</li> <li>Single-Person Keelboat, 2.4mR: 2 races</li> <li>Three-Person Keelboat, Sonar: 2 races"</li> </ul>	PSA03	10	12
<b>15 SEP</b> Thursday	13:00-16:00	<ul> <li>Two-Person Keelboat, SKUD18: 2 races</li> <li>Single-Person Keelboat, 2.4mR: 2 races</li> <li>Three-Person Keelboat, Sonar: 2 races</li> </ul>	PSA04	10	12
<b>16 SEP</b> Friday	13:00-16:00	Two-Person Keelboat, SKUD18: 2 races Two-Person Keelboat, 2.4mR: 2 races Three-Person Keelboat, Sonar: 2 races	PSA05	10	12
<b>17 SEP</b> Saturday	12:00-17:30	Two-Person Keelboat, SKUD18: 1 race         Single-Person Keelboat, 2.4mR: 1 race         Three-Person Keelboat, Sonar: 1 race         Victory Ceremonies	PSA06	20	8

61



Part of the Paralympic programme since Toronto 1976, shooting began as an event exclusively for men. Women first competed at the Arnhem 1980 Paralympic Games, in mixed competitions, but only returned to compete definitively at Barcelona 1992.

#### FUNCTIONAL CLASSIFICATION

Currently, athletes with different types of impairment can compete together. Two classes make up the programme:

SH1 – pistol and rifle shooters who do not require support for the gun;

SH2 – rifle shooters who need support for the gun.

# **EVENTS**

Twelve events make up the programme: three men's, three women's and six mixed. Distances determine another difference between the events: there are competitions in which the athletes are positioned 10, 25 or 50 metres from the target.

# How to get there

#### Olympic Shooting Centre - Deodoro Zone

☐ Rail (SuperVia) - Magalhães Bastos Station
 ☐ Rail (Supervia) - Vila Militar Station
 ☐ BRT Transolímpica - Magalhães Bastos Station
 ☐ BRT Transolímpica - Vila Militar Station

# THE SWEDISH PHENOMENON

Jonas Jacobsson is the second most successful medallist in the history of the Paralympic Games. The shooter has taken part in the last nine editions of the event (1980-2012) and has won 30 medals: 17 gold, four silver and nine bronze. As shooting allows for a prolonged career, Jacobsson will have the chance to increase his medal collection even further in Rio de Janeiro.

(R) shoots during the women's R8-SOm rifle 3 positions-SH1 final on day 8 of the London 2012 Paralympic Games SPECTATOR AREAS Olympic Shooting Centre



Date	Session time	Session description		Session code	Price category (R\$) A	Ticket limit
<b>08 SEP</b> Thursday	08:30-15:30	<ul> <li>R2 10m Air Rifle Standing: qualifications</li> <li>R2 10m Air Rifle Standing: final</li> <li>R2 10m Air Rifle Standing: victory ceremony</li> <li>R1 10m Air Rifle Standing: qualifications</li> <li>R1 10m Air Rifle Standing: final</li> <li>R1 10m Air Rifle Standing: victory ceremony</li> </ul>	٣	PSH01	20	8
<b>09 SEP</b> Friday	09:30-15:45	<ul> <li>P2 10m Air Pistol: qualifications</li> <li>P2 10m Air Pistol: final</li> <li>P2 10m Air Pistol: victory ceremony</li> <li>P1 10m Air Pistol: qualifications</li> <li>P1 10m Air Pistol: final</li> <li>P1 10m Air Pistol: victory ceremony</li> </ul>	۲	PSH02	20	8
<b>10 SEP</b> Saturday	09:30-15:45	<ul> <li>R3 10m Air Rifle Prone: qualifications</li> <li>R3 10m Air Rifle Prone: final</li> <li>R3 10m Air Rifle Prone: victory ceremony</li> <li>R4 10m Air Rifle Standing: final</li> <li>R4 10m Air Rifle Standing: victory ceremony</li> </ul>	۲	PSH03	20	8
<b>11 SEP</b> Sunday	09:15-14:30	OD       P3 25m Pistol Precision: qualifications         OD       P3 25m Pistol Rapid: qualifications         OD       P3 25m Pistol: final         OD       P3 25m Pistol: victory ceremony	۲	PSH04	20	8
12 SEP Monday	09:30-14:45	<ul> <li>R7 50m Rifle 3 Positions: qualifications</li> <li>R7 50m Rifle 3 Positions: final</li> <li>R7 50m Rifle 3 Positions: victory ceremony</li> </ul>	8	PSH05	20	8
<b>13 SEP</b> Tuesday	09:30-16:15	<ul> <li>R8 50m Rifle 3 Positions: qualifications</li> <li>R8 50m Rifle 3 Positions: final</li> <li>R8 50m Rifle 3 Positions: victory ceremony</li> <li>R5 10m Air Rifle Prone: qualifications</li> <li>R5 10m Air Rifle Prone: final</li> <li>R5 10m Air Rifle Prone: victory ceremony</li> </ul>	۲	PSH06	20	8
<b>14 SEP</b> Wednesday	09:30-15:45	C R6 50m Rifle Prone: qualifications R6 50m Rifle Prone: final R6 50m Rifle Prone: victory ceremony P4 50m Pistol: qualifications C P4 50m Pistol: final P4 50m Pistol: victory ceremony	۲	PSH07	20	8



Until Sydney 2000, the sport was divided into two categories: sitting and standing. Since Athens 2004, contests have been restricted to sitting. As in traditional volleyball, matches are decided across five sets, and are won by the team that scores 25 points first. Tie-breaks go to 15.

#### RULES

The sport includes two big differences in relation to traditional volleyball: contact with the floor must be maintained with each movement of the athlete, and blocking of the opponent's serve is allowed. It is also common to see the legs of opponents come into contact during the match. So long as it does not hinder the opponent, contact is permitted.

#### MEASUREMENTS

The court measures 60m<sup>2</sup> (10m long and 6m wide), and the net is positioned 1.15m from the floor in the men's competition. In the women's competition, the height is a little lower: 1.05m.

### How to get there

Riocentro - Pavilion 6 - Barra Zone

□ BRT Transolímpica and Transcarioca Centro Olímpico Station (west access)
□ BRT Transolímpica - Riocentro 1 Station


#### SPORTING POWERS

At the Paralympic Games, it is difficult to get the Iranians off the podium. The men's team has contested the last seven finals, winning five golds and two silvers. In the women's competition, China have shown good form. In addition, Holland, Bosnia and Germany are always in the mix for medals.

Kathryn Holloway of the United States plays a shot during the women's sitting volleyball final at London 2012

# **SPECTATOR AREAS** Riocentro - Pavilion 6





Date	Session time	Session description	Session		ategory (\$)	Ticket
butt	Session time		code	A	В	limit
	10:00-11:30	OPreliminaries (1 match)	PVS01	40	20	12
<b>09 SEP</b> Friday	14:00-15:30	OPreliminaries (1 match)	PVS02	40	20	12
	18:30-22:00	🖤 Preliminaries (2 matches)	PVS03	40	20	12
	10:00-11:30	🕲 Preliminaries (1 match)	PVS04	40	20	12
<b>10 SEP</b> Saturday	14:00-15:30	🕲 Preliminaries (1 match)	PVS05	40	20	12
	18:30-22:00	OPreliminaries (2 matches)	PVS06	40	20	12
	10:00-11:30	OPreliminaries (1 match)	PVS07	40	20	12
<b>11 SEP</b> Sunday	14:00-15:30	🕲 Preliminaries (1 match)	PVS08	40	20	12
	18:30-22:00	<ul> <li>Preliminaries (1 match)</li> <li>Preliminaries (1 match)</li> </ul>	PVS09	40	20	12
	10:00-11:30	🕲 Preliminaries (1 match)	PVS10	40	20	12
<b>12 SEP</b> Monday	14:00-15:30	OPreliminaries (1 match)	PVS11	40	20	12
	18:30-22:00	<ul> <li>Preliminaries (1 match)</li> <li>Preliminaries (1 match)</li> </ul>	PVS12	40	20	12
	10:00-11:30	Preliminaries (1 match)	PVS13	40	20	12
<b>13 SEP</b> Tuesday	14:00-15:30	OPreliminaries (1 match)	PVS14	40	20	12
	18:30-22:00	<ul> <li>Preliminaries (1 match)</li> <li>Preliminaries (1 match)</li> </ul>	PVS15	40	20	12
	10:00-11:30	🕲 Preliminaries (1 match)	PVS16	40	20	12
<b>14 SEP</b> Wednesday	14:00-15:30	OPreliminaries (1 match)	PVS17	40	20	12
	18:30-22:00	<ul> <li>Preliminaries (1 match)</li> <li>Preliminaries (1 match)</li> </ul>	PVS18	40	20	12
15 SEP	13:30-17:00	♥ 7th-8th classification ♥ 5th-6th classification	PVS19	40	20	12
Thursday	18:30-22:00	🕲 Semi-finals (2 matches)	PVS20	60	40	8
16 SEP	13:30-17:00	Ø 7th-8th classification Ø 5th-6th classification	PVS21	40	20	12
Friday	18:30-22:00	🛿 Semi-finals (2 matches)	PVS22	60	40	8
<b>17 SEP</b> Saturday	16:30-22:00	Image: Second	PVS23	80	60	8
<b>18 SEP</b> Sunday	09:30-15:00	Bronze medal match     Gold medal match     Victory ceremony	PVS24	80	60	8

🥝 Men's event 🛛 😨 Women's event 🎳 Victory Ceremony



The only Paralympic sport to allow only the use of the athlete's own body in the event, swimming includes the participation of over 600 athletes. As there are several classifications and different styles, it is also one of the disciplines that distributes the most medals at the Games.

# THE "MICHAEL PHELPS" OF THE PARALYMPIC GAMES

American Trischa Zorn participated in seven editions of the Games between 1980 and 2004, winning 55 medals in total, 46 in individual events. Of those 55, 41 were gold, nine silver and five bronze. Her best performance came in 1992, when she climbed onto the podium 12 times, and in only two of the events was she not victorious (she came second).

# ADAPTATIONS

Starts, swimming pool turns and finishes demand adaptations. At the beginning of the event, athletes can start from the block, including from a sitting position, inside the water or with the help of a professional, depending on the athlete's impairment. Those with a visual impairment count on the help of a "tapper", a bat with a foam tip, to know when they are approaching the edge of the swimming pool. The tapper is mandatory in S11 events and optional in S12 and S13 events.

# CLASSIFICATION

Swimmers are divided into 14 functional classes. To define the class in which the athlete will compete, they all undergo a series of tests: muscular strength, joint and motor mobility (classes S1 to S10) and visual (classes S11 to S13). The greater the impairment, the smaller the class:

1-10 – physical and motor impairments; 11-13 – visual impairments; 14 – intellectual impairments.

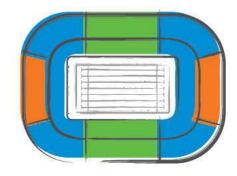
### How to get there

#### Olympic Aquatics Stadium - Barra Zone

BRT Transolímpica and Transcarioca
 Centro Olímpico Station (west access)
 BRT Transcarioca - Rio 2 Station (east access)

Daniel Dias of Brazil competes in the men's 50m backstroke - S5 heat 3 on day 8 of the London 2012 Paralympic Games

# SPECTATOR AREAS Olympic Aquatics Stadium



Data	Conselieure Marriero	Forder development	Session	Pric	e category	(R\$)	Ticket
Date	Session time	Session description	code	A	В		limit
	09:30-12:20	<ul> <li>100m Backstroke S6: heats</li> <li>100m Backstroke S6: heats</li> <li>400m Freestyle S8: heats</li> <li>400m Freestyle S8: heats</li> <li>100m Breaststroke SB9: heats</li> <li>100m Breaststroke SB9: heats</li> <li>100m Freestyle S4: heats</li> <li>100m Freestyle S4: heats</li> <li>100m Backstroke S14: heats</li> <li>100m Backstroke S14: heats</li> <li>100m Butterfly S13: heats</li> <li>200m Freestyle S5: heats</li> </ul>	PSW01	60	50	40	12
08 SEP Thursday	17:30-21:55	<ul> <li>100m Backstroke S6: final</li> <li>100m Backstroke S6: victory ceremony</li> <li>100m Backstroke S6: victory ceremony</li> <li>400m Freestyle S8: victory ceremony</li> <li>400m Breaststroke SB9: final</li> <li>100m Breaststroke SB9: final</li> <li>100m Breaststroke SB9: victory ceremony</li> <li>100m Backstroke S14: victory ceremony</li> <li>100m Butterfly S13: victory ceremony</li> <li>100m Butterfly S13: victory ceremony</li> <li>200m Freestyle S5: final</li> <li>200m Freestyle S5: victory ceremony</li> <li>200m Backstroke S7: final</li> <li>100m Backstroke S7: final</li> </ul>	PSW02	90	70	50	8
	09:30-12:15	<ul> <li>100m Backstroke S1: heats</li> <li>100m Backstroke S2: heats</li> <li>50m Freesyle S7: heats</li> <li>50m Freesyle S7: heats</li> <li>50m Butterfly S6: heats</li> <li>50m Butterfly S6: heats</li> <li>50m Freesyle S10: heats</li> <li>50m Freestyle S10: heats</li> <li>50m Freestyle S11: heats</li> <li>100m Backstroke S11: heats</li> <li>400m Freestyle S9: heats</li> <li>400m Freestyle S9: heats</li> <li>100m Butterfly S8: heats</li> </ul>	PSW03	60	60 50	40	12
09 SEP Friday	17:30-21:40	<ul> <li>100m Backstroke S1: final</li> <li>100m Backstroke S1: victory ceremony</li> <li>100m Backstroke S2: final</li> <li>100m Backstroke S2: victory ceremony</li> <li>100m Backstroke S2: victory ceremony</li> <li>50m Freesyle S7: victory ceremony</li> <li>50m Butterfly S6: victory ceremony</li> <li>50m Freesyle S10: final</li> <li>50m Freesyle S10: final</li> <li>50m Freesyle S10: victory ceremony</li> <li>100m Backstroke S11: victory ceremony</li> <li>400m Freestyle S9: final</li> <li>400m Freestyle S9: victory ceremony</li> <li>400m Breestyle S9: victory ceremony</li> <li>400m Butterfly S8: final</li> <li>100m Butterfly S8: final</li> <li>100m Butterfly S8: victory ceremony</li> <li>400m Freestyle S9: victory ceremony</li> <li>400m Butterfly S8: victory ceremony</li> <li>400m Butterfly S8: victory ceremony</li> <li>400m Freestyle S9: victory ceremony</li> <li>400m F</li></ul>	PSW04	90	70	50	8

Date	Session time	Session description	Session code	-	e category		Ticket limit
10 SEP	09:30-11:40	<ul> <li>100m Breaststroke SB7: heats</li> <li>100m Breaststroke SB7: heats</li> <li>50m Freestyle S6: heats</li> <li>50m Butterfly S5: heats</li> <li>50m Butterfly S5: heats</li> <li>50m Backstroke S3: heats</li> <li>50m Backstroke S3: heats</li> <li>200m IM SM13: heats</li> <li>200m IM SM13: heats</li> <li>100m Backstroke S10: heats</li> <li>400m Freestyle S11: heats</li> <li>400m Freestyle S11: heats</li> </ul>	PSW05	A 60	В 50	с 40	12
<b>10 SEP</b> Saturday	17:30-21:15	<ul> <li>100m Breaststroke SB7: final</li> <li>100m Breaststroke SB7: victory ceremony</li> <li>100m Breaststroke SB7: victory ceremony</li> <li>100m Breaststroke SB7: victory ceremony</li> <li>50m Freestyle S6: final</li> <li>50m Freestyle S6: victory ceremony</li> <li>50m Butterfly S5: final</li> <li>50m Butterfly S5: victory ceremony</li> <li>50m Backstroke S3: victory ceremony</li> <li>200m IM SM13: final</li> <li>200m IM SM13: victory ceremony</li> <li>200m IM SM13: victory ceremony</li> <li>200m IM SM13: victory ceremony</li> <li>100m Backstroke S10: final</li> <li>100m Backstroke S10: victory ceremony</li> <li>100m Backstroke S10: victory ceremony</li> <li>400m Freestyle S11: final</li> <li>400m Freestyle S11: victory ceremony</li> <li>400m Freestyle S11: victory ceremony</li> </ul>	PSW06	90	70	50	8
11 SEP Sunday	09:30-11:50	<ul> <li>100m Breaststroke SB5: heats</li> <li>100m Breaststroke SB5: heats</li> <li>200m IM SM9: heats</li> <li>200m IM SM9: heats</li> <li>200m Breaststroke SB13: heats</li> <li>100m Breaststroke SB13: heats</li> <li>200m Freestyle S14: heats</li> <li>200m Freestyle S14: heats</li> <li>200m IM SM10: heats</li> <li>100m Breaststroke SB4: heats</li> <li>100m Breaststroke SB4: heats</li> <li>200m IM SM10: heats</li> </ul>	PSW07	60	50	40	12
	17:30-21:20	<ul> <li>100m Breaststroke SB5: final</li> <li>100m Breaststroke SB5: victory ceremony</li> <li>100m Breaststroke SB5: victory ceremony</li> <li>200m IM SM9: final</li> <li>200m IM SM9: final</li> <li>200m IM SM9: victory ceremony</li> <li>100m Breaststroke SB13: victory ceremony</li> <li>100m Breaststroke SB13: victory ceremony</li> <li>200m Freestyle S14: final</li> <li>200m Freestyle S14: victory ceremony</li> <li>200m Freestyle S14: victory ceremony</li> <li>200m IM SM10: final</li> <li>200m IM SM10: victory ceremony</li> <li>200m IM SM10: sitory ceremony</li> <li>200m IM SM10: sitory ceremony</li> <li>200m IM SM10: sitory ceremony</li> <li>200m IM SM10: victory ceremony</li> <li>200m IM SM10: sitory ceremony</li> <li>200m Breaststroke SB4: victory ceremony</li> <li>100m Breaststroke SB4: victory ceremony</li> <li>100m Breaststroke SB4: victory ceremony</li> <li>200m Breaststroke SB4: victory ceremony</li> <li>200m Breaststroke SB4: victory ceremony</li> <li>200m Breaststroke SB4: final</li> <li>200m Freestyle S2: victory ceremony</li> <li>200m Freestyle S2: victory ceremony</li> <li>200m Breaststroke SB4: final</li> <li>200m Freestyle S2: final</li> <li>200m Free</li></ul>	PSW08	90	70	50	8
12 SEP Monday	09:30-12:15	<ul> <li>400m Freestyle S13: heats</li> <li>400m Freestyle S13: heats</li> <li>150m IM SM4: heats</li> <li>50m Freestyle S11: heats</li> <li>50m Freestyle S11: heats</li> <li>50m Reestyle S11: heats</li> <li>100m Butterfly S10: heats</li> <li>100m Freestyle S9: heats</li> <li>100m Freestyle S9: heats</li> <li>200m IM SM6: heats</li> <li>200m IM SM6: heats</li> <li>50m Butterfly S7: heats</li> <li>50m Freestyle S5: heats</li> </ul>	PSW09	60	50	40	12

Date	Session time	Sector description	Session	Pric	e category	(R\$)	Ticket
Date	Session time	Session description	code	A	В	c	limit
<b>12 SEP</b> Monday	17:30-21:25	<ul> <li>400m Freestyle S13: final</li> <li>400m Freestyle S13: victory ceremony</li> <li>150m IM SM4: final</li> <li>150m IM SM4: victory ceremony</li> <li>150m IM SM4: victory ceremony</li> <li>50m Freestyle S11: victory ceremony</li> <li>100m Butterfly S10: victory ceremony</li> <li>100m Freestyle S9: victory ceremony</li> <li>200m IM SM6: victory ceremony</li> <li>30m Butterfly S7: victory ceremony</li> <li>30m Freesyle S5: final</li> </ul>	PSW10	90	90 70	50	8
	09:30-11:55	<ul> <li>400m Freestyle S6: heats</li> <li>400m Freestyle S6: heats</li> <li>200m IM SM7: heats</li> <li>200m IM SM7; heats</li> <li>100m Freestyle S10: heats</li> <li>100m Breaststroke SB11: heats</li> <li>100m Breaststroke SB12: heats</li> <li>100m Breaststroke SB12: heats</li> <li>100m Breaststroke SB12: heats</li> <li>100m Breaststroke SB12: heats</li> <li>500m Breaststroke SB12: heats</li> <li>500m Breaststroke SB12: heats</li> <li>500m Breaststroke SB12: heats</li> <li>500m Breaststroke S8: heats</li> <li>500m Breasts</li></ul>	PSW11	60	50	40	12
13 SEP Tuesday	17:30-21:25	<ul> <li>400m Freestyle S6; final</li> <li>400m Freestyle S6; victory ceremony</li> <li>400m Freestyle S6; victory ceremony</li> <li>400m Freestyle S6; victory ceremony</li> <li>200m IM SM7; final</li> <li>200m IM SM7; victory ceremony</li> <li>100m Freestyle S10; victory ceremony</li> <li>100m Breaststroke SB11; final</li> <li>100m Breaststroke SB11; victory ceremony</li> <li>100m Breaststroke SB11; victory ceremony</li> <li>100m Breaststroke SB11; victory ceremony</li> <li>100m Breaststroke SB12; final</li> <li>100m Breaststroke SB12; victory ceremony</li> <li>100m Breaststroke SB1; victory ceremony</li> <li>100m Backstroke S8; final</li> <li>100m Backstroke S8; victory ceremony</li> <li>50m Freestyle S9; victory ceremony</li> <li>50m Freestyle S9; final</li> <li>50m Freestyle S9; final</li> <li>50m Freestyle S9; victory ceremony</li> <li>50m Freestyle S9; final</li> <li>50m Freestyle S4; final</li> <li>200m Freestyle S4; final</li> <li>200m Freestyle S4; final</li> <li>200m Freestyle S4; final</li> </ul>	PSW12	90	70	50	8
14 SEP Wednesday	09:30-12:05	<ul> <li>100m Breaststroke SB8: heats</li> <li>100m Breaststroke SB8: heats</li> <li>400m Freestyle 57: heats</li> <li>400m Breaststroke SB14: heats</li> <li>100m Breaststroke SB14: heats</li> <li>100m Breaststroke SB14: heats</li> <li>100m Backstroke S12: heats</li> <li>100m Butterfly S11: heats</li> <li>50m Breaststroke SB2: heats</li> <li>50m Breaststroke SB3: heats</li> <li>50m Breaststroke SB3: heats</li> <li>50m Freestyle S13: heats</li> <li>50m Freestyle S13: heats</li> <li>4x100m Freestyle S13: heats</li> <li>4x100m Freestyle S14: heats</li> </ul>	PSW13	60	50	40	12

Date	Session time	Session description	Session	Pric	e category	/ (R\$)	Ticke
			code	A	В	c	limit
<b>14 SEP</b> Wednesday	17:30-21:25	<ul> <li>100m Breaststroke SB8: final</li> <li>100m Breaststroke SB8: victory ceremony</li> <li>100m Breaststroke SB8: victory ceremony</li> <li>400m Freestyle S7: final</li> <li>400m Freestyle S7: final</li> <li>400m Freestyle S7: victory ceremony</li> <li>100m Breaststroke SB14: final</li> <li>100m Breaststroke SB14: victory ceremony</li> <li>100m Backstroke S12: final</li> <li>100m Backstroke S12: victory ceremony</li> <li>100m Backstroke S12: victory ceremony</li> <li>100m Backstroke S12: victory ceremony</li> <li>100m Butterfly S11: victory ceremony</li> <li>50m Breaststroke SB3: final</li> <li>50m Breaststroke SB3: victory ceremony</li> <li>50m Freestyle S13: final</li> <li>50m Freestyle S13: final</li> <li>50m Freestyle S13: victory ceremony</li> <li>50m Freestyle S13: vi</li></ul>	PSW14	90	70	50	8
<b>15 SEP</b> Thursday	09:30-12:05	<ul> <li>100m Butterfly S9: heats</li> <li>100m Butterfly S9: heats</li> <li>100m Breaststroke SB6: heats</li> <li>100m Breaststroke SB6: heats</li> <li>400m Freestyle S10: heats</li> <li>400m Freestyle S10: heats</li> <li>200m Freestyle S3: heats</li> <li>200m M SM5: heats</li> <li>100m Freestyle S11: heats</li> <li>50m Backstroke S1: heats</li> <li>50m Backstroke S2: heats</li> <li>400m Freestyle Relay 34 points: heats</li> </ul>	PSW15	60	50	40	12
	17:30-21:20	<ul> <li>100m Butterfly S9: final</li> <li>100m Butterfly S9: victory ceremony</li> <li>100m Butterfly S9: victory ceremony</li> <li>100m Breaststroke S86: final</li> <li>100m Breaststroke S86: final</li> <li>100m Breaststroke S86: final</li> <li>100m Breaststroke S86: victory ceremony</li> <li>400m Freestyle S10: victory ceremony</li> <li>400m Freestyle S10: victory ceremony</li> <li>400m Freestyle S10: victory ceremony</li> <li>200m Breaststroke S86: victory ceremony</li> <li>200m Freestyle S10: victory ceremony</li> <li>400m Freestyle S10: victory ceremony</li> <li>200m Freestyle S10: victory ceremony</li> <li>200m Freestyle S10: victory ceremony</li> <li>200m IM SM5: final</li> <li>200m IM SM5: victory ceremony</li> <li>200m IM SM5: victory ceremony</li> <li>100m Freestyle S11: final</li> <li>100m Freestyle S11: victory ceremony</li> <li>50m Backstroke S1: final</li> <li>50m Backstroke S1: victory ceremony</li> <li>50m Backstroke S2: victory ceremony</li> <li>50m Backstroke S2: final</li> <li>50m Backstroke S2: final</li> <li>50m Backstroke S2: final</li> <li>50m Backstroke S2: final</li> <li>50m Backstroke S2: victory ceremony</li> <li>50m Backstroke S2: victory ceremony</li> <li>50m Backstroke S2: victory ceremony</li> <li>50m Backstroke S2: final</li> <li>50m Backstroke S2: victory ceremony</li> <l< td=""><td>PSW16</td><td>90</td><td>70</td><td>50</td><td>8</td></l<></ul>	PSW16	90	70	50	8
<b>16 SEP</b> Friday	09:30-12:00	<ul> <li>C 100m Freestyle S7: heats</li> <li>100m Backstroke S9: heats</li> <li>100m Backstroke S9: heats</li> <li>50m Freestyle S8: heats</li> <li>50m Freestyle S8: heats</li> <li>50m Backstroke S4: heats</li> <li>50m Backstroke S4: heats</li> <li>50m Backstroke S4: heats</li> <li>200m IM SM11: heats</li> <li>200m IM SM11: heats</li> <li>100m Freestyle S13: heats</li> <li>50m Backstroke S5: heats</li> <li>50m IM SM3: heats</li> <li>4x100m Medley Relay 34 points: heats</li> </ul>	PSW17	60	50	40	12

				Session	Price	Price category (R\$)		Ticke
Date	Session time	Session description		code	A	В	c	limit
<b>16 SEP</b> Friday	17:30-21:45	<ul> <li>100m Freestyle S7: final</li> <li>100m Freestyle S7: victory ceremony</li> <li>100m Freestyle S7: victory ceremony</li> <li>100m Backstroke S9: victory ceremony</li> <li>50m Freestyle S8: final</li> <li>50m Freestyle S8: final</li> <li>50m Freestyle S8: final</li> <li>50m Freestyle S8: final</li> <li>50m Freestyle S8: victory ceremony</li> <li>50m Freestyle S8: victory ceremony</li> <li>50m Freestyle S8: victory ceremony</li> <li>50m Backstroke S4: victory ceremony</li> <li>200m IM SM11: victory ceremony</li> <li>50m Backstroke S5: victory ceremony</li> <li>50m Backstroke S5: final</li> <li>50m Backstroke S5: final</li> <li>50m Backstroke S5: final</li> <li>50m Backstroke S5: victory ceremony</li> <li>50m Backstroke S5: final</li> <li>50m Backstroke S5: victory ceremony</li> <li>50m Backstroke S5: victo</li></ul>	۲	PSW18	90	70	50	8
	09:30-12:05	<ul> <li>100m Freestyle S6: heats</li> <li>100m Freestyle S6: heats</li> <li>200m IM SM8: heats</li> <li>200m IM SM8: heats</li> <li>200m IM SM8: heats</li> <li>50m Freestyle S12: heats</li> <li>50m Freestyle S4: heats</li> <li>50m Backstroke S13: heats</li> <li>100m Backstroke S13: heats</li> <li>100m Freestyle S5: heats</li> <li>100m Freestyle S5: heats</li> <li>200m IM SM14: heats</li> <li>200m IM SM14: heats</li> <li>4x100m Medley Relay 34points: heats</li> </ul>		PSW19	60	50	40	12
<b>Τ7 SEP</b> Saturday	17:30-21:30	<ul> <li>100m Freestyle S6: final</li> <li>100m Freestyle S6: victory ceremony</li> <li>100m Freestyle S6: victory ceremony</li> <li>200m IM SM8: final</li> <li>200m IM SM8: final</li> <li>200m IM SM8: victory ceremony</li> <li>50m Freestyle S12: victory ceremony</li> <li>50m Freestyle S4: final</li> <li>50m Freestyle S4: final</li> <li>50m Freestyle S4: final</li> <li>50m Freestyle S4: victory ceremony</li> <li>100m Backstroke S13: victory ceremony</li> <li>100m Freestyle S5: final</li> <li>100m Freestyle S5: final</li> <li>100m Freestyle S5: final</li> <li>100m Freestyle S5: victory ceremony</li> <li>200m IM SM14: victory ceremony</li> <li>200m I</li></ul>	۲	PSW20	90	70	50	8

Men's event Women's event Victory Ceremony



Table tennis is one of the few sports to have been part of the Paralympic Games programme since the first edition, at Rome 1960, with men's and women's competitions. The rules and the dynamics of the game are similar to the traditional discipline, with the exception of the serve.

#### CATEGORIES

Athletes are divided into 11 categories. The bigger the number indicated, the smaller the impairment:

TT1-TT5-wheelchair users;

TT6 – TT10 – athletes who can walk;

TT11 – athletes who can walk but suffer from an intellectual impairment.

#### How to get there

Riocentro - Pavilion 3 - Barra Zone

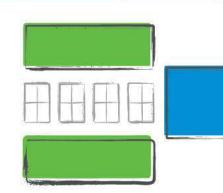
□ BRT Transolímpica and Transcarioca Centro Olímpico Station (west access)
□ BRT Transolímpica - Riocentro 1 Station

#### PODIUM

Different to Olympic table tennis, where the Asian countries have reigned supreme on the podium, especially, China, at the Paralympic Games it is a different story. The Europeans have earned good results, such as the Germans, French, Swiss, British, Finns and Poles.

Natalia Partyka of Poland serves in the final of the women's singles TT10 on day 5 of the London 2012 Paralympic Games SPECTATOR AREAS Riocentro Pavilion 3





Date	Session time	Session description	Session	Price categor Session (RS)		Ticket
Date	session time	Session description	code	A	В	limi
<b>08 SEP</b> Thursday	09:00-14:20	<ul> <li>Singles: qualifying (SM3 - SM8)</li> <li>Singles: qualifying (SM3 - SM8 - SF8)</li> <li>Singles: qualifying (SF3 - SF8 - SM9)</li> <li>Singles: qualifying (SF3 - SM2 - SM9 - SF9)</li> <li>Singles: qualifying (SM2 - SM5 - SF9 - SM6)</li> <li>Singles: qualifying (SM5 - SM6)</li> <li>Singles: qualifying (SF1 - 2 - SF6)</li> <li>Singles: qualifying (SF4 - SF11)</li> </ul>	PTT01	20	10	12
	16:00-22:00	<ul> <li>Singles: qualifying (SM1 - SF10)</li> <li>Singles: qualifying (SM4 - SM10)</li> <li>Singles: qualifying (SF5 - SM4 - SM10 - SF7)</li> <li>Singles: qualifying (SF5 - SF3 - SF7 - SM7)</li> <li>Singles: qualifying (SF3 - SM7 - SM11)</li> <li>Singles: qualifying (SM3 - SM11 - SM8)</li> <li>Singles: qualifying (SM3 - SM8)</li> <li>Singles: qualifying (SF4 - SF8)</li> <li>Singles: qualifying (SF9)</li> </ul>	PTT02	20	10	12
	09:00-14:20	<ul> <li>Singles: qualifying (SM4 - SM9)</li> <li>Singles: qualifying (SM4 - SM5 - SM9 - SM7)</li> <li>Singles: qualifying (SM5 - SM2 - SM7 - SF6)</li> <li>Singles: qualifying (SM2 - SF6 - SM6)</li> <li>Singles: qualifying (SF1-2 - SM6 - SM10)</li> <li>Singles: qualifying (SM1 - SM10)</li> <li>Singles: qualifying (SF5 - SF11)</li> <li>Singles: qualifying (SF4 - SF10)</li> </ul>	РТТОЗ	20	10	12
<b>09 SEP</b> Friday	16:00-22:00	<ul> <li>Singles: qualifying (SM2 - SM11)</li> <li>Singles: qualifying (SM2 - SM5 - SF7)</li> <li>Singles: qualifying (SM5 - SM4 - SM7)</li> <li>Singles: qualifying (SM - SM4 - SM7 - SF8)</li> <li>Singles: qualifying (SF1-2 - SF8 - SM6)</li> <li>Singles: qualifying (SM3 - SM6 - SM8)</li> <li>Singles: qualifying (SM3 - SM8)</li> <li>Singles: qualifying (SF5 - SF11)</li> <li>Singles: qualifying (SF9)</li> </ul>	PTT04	20	10	12

			Session	Price category slon (R\$)		
Date	Session time	Session description	code	A	B	Ticket limit
<b>10 SEP</b> Saturday	09:00-14:20	<ul> <li>Singles: qualifying (SF3 - SM9)</li> <li>Singles: qualifying (SF3 - SM9 - SF7)</li> <li>Singles: qualifying (SM1 - SF7 - SM10)</li> <li>Singles: qualifying (SM2 - SM5 - SM10)</li> <li>Singles: qualifying (SM3 - SF6)</li> <li>Singles: qualifying (SM3 - SF10)</li> <li>Singles: qualifying (SM4 - SM11)</li> <li>Singles: qualifying (SM4 - SM11)</li> <li>Singles: qualifying (SM6 - SM7)</li> </ul>	PTTOS	30	20	12
	16:00-21:15	<ul> <li>Singles: qualifying (SF3 - SM8)</li> <li>Singles: quarter-finals (SF5)</li> <li>Singles: quarter-finals (SF4 - SM6)</li> <li>Singles: quarter-finals (SF4 - SM6)</li> <li>Singles: quarter-finals (SM1 - SM1)</li> <li>Singles: quarter-finals (SM1 - SM1)</li> <li>Singles: quarter-finals (SM3 - SM9)</li> <li>Singles: quarter-finals (SM4 - SM8)</li> </ul>	PTT06	30	20	12
	09:30-14:45	<ul> <li>Singles: quarter-finals (SF3 - SM10)</li> <li>Singles: quarter-finals (SM5 - SM6)</li> <li>Singles: semi-finals (SM5 - SM6 - SF11)</li> <li>Singles: semi-finals (SM3 - SF1-2 - SM7 - SF8)</li> <li>Singles: semi-finals (SF4 - SM5 - SM9 - SF9)</li> <li>Singles: semi-finals (SM1 - SF6 - SM11)</li> <li>Singles: semi-finals (SM4 - SM2 - SM8 - SF10)</li> <li>Singles: semi-finals (SF5 - SF3 - SM10 - SF7)</li> </ul>	PTT07	40	30	8
11 SEP Sunday	16:30-21:30	<ul> <li>Singles: final and bronze medal match (SFI1)</li> <li>Singles: final and bronze medal match (SM6)</li> <li>Victory Ceremony (SF11)</li> <li>Singles: final and bronze medal match (SM3)</li> <li>Victory Ceremony (SM6)</li> <li>Singles: final and bronze medal match (SFI-2)</li> <li>Victory Ceremony (SM3)</li> <li>Singles: final and bronze medal match (SM9)</li> <li>Victory Ceremony (SF1-2)</li> <li>Victory Ceremony (SF1-2)</li> <li>Victory Ceremony (SF1-2)</li> <li>Victory Ceremony (SF1-2)</li> <li>Victory Ceremony (SM9)</li> </ul>	PTT08	50	40	8
12 SEP	10:00-14:00	<ul> <li>Singles: final and bronze medal match (SM5)</li> <li>Singles: final and bronze medal match (SF4)</li> <li>Victory Ceremony (SM5)</li> <li>Singles: final and bronze medal match (SM7)</li> <li>Victory Ceremony (SF4)</li> <li>Singles: final and bronze medal match (SF8)</li> <li>Victory Ceremony (SM7)</li> <li>Victory Ceremony (SF8)</li> </ul>	PTT09	50	40	8
Monday	16:00-20:00	<ul> <li>Singles: final and bronze medal match (SF5)</li> <li>Singles: final and bronze medal match (SF3)</li> <li>Victory Ceremony (SF5)</li> <li>Singles: final and bronze medal match (SF11)</li> <li>Victory Ceremony (SF3)</li> <li>Singles: final and bronze medal match (SM10)</li> <li>Victory Ceremony (SF11)</li> <li>Victory Ceremony (SF11)</li> <li>Victory Ceremony (SM10)</li> </ul>	PTT10	50	40	8
<b>13 SEP</b> Tuesday	10:00-14:00	<ul> <li>Singles: final and bronze medal match (SF6)</li> <li>Singles: final and bronze medal match (SM8)</li> <li>Victory Ceremony (SF6)</li> <li>Singles: final and bronze medal match (SF7)</li> <li>Victory Ceremony (SM8)</li> <li>Victory Ceremony (SF7)</li> <li>Victory Ceremony (SF7)</li> <li>Victory Ceremony (SM1)</li> </ul>	PTT11	50	40	8
	16:00-20:00	<ul> <li>Singles: final and bronze medal match (SM2)</li> <li>Singles: final and bronze medal match (SM4)</li> <li>Victory Ceremony (SM2)</li> <li>Singles: final and bronze medal match (SF9)</li> <li>Victory Ceremony (SM4)</li> <li>Singles: final and bronze medal match (SF10)</li> <li>Victory Ceremony (SF9)</li> <li>Victory Ceremony (SF10)</li> </ul>	PTT12	50	40	8

Date	Session time		Session	Price category (R\$)		Ticke
Date	Session time	Session description	code	A	В	limi
<b>14 SEP</b> Wednesday	10:00-14:30	<ul> <li>Team: round 1 (TM4-5 - TM9-10 - TF4-5)</li> <li>Team: quarter-finals (TM9-10)</li> <li>Team: round 1 (TM3 - TF1-3 - TM6-8)</li> <li>Team: quarter-finals (TM3 - TM6-8)</li> <li>Team: round 1 (TM1-2 )</li> </ul>	PTT13	30	20	12
	16:30-21:00	© Team: quarter-finals (TM4-5 - TM1-2 - TM9-10) © Team: round 1 (TF6-10) © Team: quarter-finals (TM4-5 - TF1-3 - TM6-8 - TM9-10 - TF4-5 - TF6-10)	PTT14	30	20	12
15 SEP	10:00-16:00	<ul> <li>Team: quarter-finals (TF4-5 - TF6-10)</li> <li>Team: semi-finals (TF1-3 - TM4-5)</li> <li>Team: semi-finals (TM1-2 - TM6-8)</li> </ul>	PTT15	40	30	8
Thursday	17:30-21:30	♥ Team: semi-finals (TF4-5 - TF6-10) ♥ Team: semi-finals (TM3 - TM9-10)	PTT16	40	30	8
16 SEP	10:00-15:00	© Team: finals and bronze medal match (TM4-5) © Team: finals and bronze medal match (TM6-8) © Victory Ceremony (TM4-5 - TM6-8)	• PTT17	50	40	8
Friday	16:30-21:30	© Team: finals and bronze medal match (TFI-3) © Team: finals and bronze medal match (TM3) © Victory Ceremony (TFI-3 - TM3)	PTT18	50	40	8
<b>17 SEP</b> Saturday	10:00-15:00	© Team: finals and bronze medal match (TF6-10) © Team: finals and bronze medal match (TF4-5) © Victory Ceremony (TF4-5 - TF6-10)	PTT19	50	40	8
	16:30-21:30	© Team: finals and bronze medal match (TM1-2) © Team: finals and bronze medal match (TM9-10) © Victory Ceremony (TM1-2 - TM9-10)	PTT20	50	40	8



British Paralympic triathlete Phil Hogg finished in sixth place in the Rio de Janeiro ITU World Paratriathlon Event on 1 August 2015



Triathlon will make its debut at the Rio 2016 Paralympic Games. With shorter distances than Olympic triathlon, the discipline requires the athlete to complete a 750m swim, a 20km cycle and a 5km race in the shortest time possible.

#### FUNCTIONAL CLASSIFICATION

Triathletes are divided into six categories:

TRI 1 – paraplegics, quadriplegics and double amputees. These competitors use handbikes and wheelchairs;

TRI 2 – athletes with a severe impairment in the legs and use prostheses;

TRI 3 – athletes with multiple sclerosis, cerebral palsy and muscular dystrophy, who use traditional bicycles (or tricycles) and run with prostheses;

TRI 4 – triathletes with an impairment in the arms; paralysis or amputation;

TRI 5 – athletes with a moderate impairment in the legs. For example, an amputation below the knee;

TRI 6 – visual impairment, who count on the help of a guide in the race and in cycling.

#### How to get there

#### Fort Copacabana - Copacabana Zone

- Metro Line 1 Cantagalo Station (Rua Xavier da Silveira exit)
- Ø Metro Line 1 and Metro Line 4 Gal. Osório Station (Rua Sá Ferreira exit)

#### **TRANSITIONS**

The transitions from one sport to another are fundamental in triathlon and can directly influence the final result of the event. For this reason, athletes count on the presence of helpers during each transition, who should be appropriately identified. They are chosen by the competitors themselves.



Date	Session time	Session description	Session	Price category (R\$)	Ticket
Date	session time	session description	code		limit
<b>10 SEP</b> Saturday	10:00-13:30	© PT4 © PT2 © PT1 © PT4 Victory Ceremony © PT2 Victory Ceremony © PT1 Victory Ceremony	PTR01	20	8
<b>11 SEP</b> Sunday	10:00-13:45	PT4     PT2     PT5 (B1)     PT5 (B2 & B3)     PT4 Victory Ceremony     PT2 Victory Ceremony     PT2 Victory Ceremony     PT5 Victory Ceremony	PTR02	20	8



# Wheelchain Basketball

#### POWERHOUSES

Different to Olympic basketball, in which the Americans are absolute favourites in the men's and the women's competition, the Paralympic Games have a more level playing field. Despite good showings, the USA men's team has not won gold since Seoul 1988, having been superseded by Canada and Australia. Among the women, besides these three countries, Germany and the Netherlands have regularly won medals. Designed for athletes with physical and motor impairments, wheelchair basketball follows the basic principles of the Olympic sport. The dimensions of the court (28m x 15m), the height of the basket (3.05m) and the length of the match (four periods of 10 minutes) are identical.

#### **CUSTOM-MADE WHEELCHAIR**

To guarantee a level playing field, wheelchairs are standardised. Before the tip-off, officials check to see if the diameter of the tyres and the height of the seat and support for the feet are within regulations. Cushions of up to 10cm are allowed, as are objects to secure the athlete in the chair.

#### BALL USE

Throughout the match, it is common to see an athlete move with the ball in their hands. However, for every two touches the player needs to dribble, shoot or pass the ball.

#### How to get there

Rio Olympic Arena - Barra Zone Carioca Arena 1 - Barra Zone

- BRT Transolímpica and Transcarioca Centro Olímpico Station (west access)
- BRT Transcarioca Rio 2 Station (east access)

#### **SPECTATOR AREAS**

#### Carioca Arena 1



#### Rio Olympic Arena





Jannik Blair of Australia shoots during the final of the London 2012 Paralympic Games

#### Carioca Arena 1

Date	Socion timo	Session time Session description			ategory (\$)	Ticket
	Session unite Session description		code		в	limit
<b>08 SEP</b> Thursday	10:00-14:00	<ul> <li>Preliminaries (1 match)</li> <li>Preliminaries (1 match)</li> </ul>	PWB02	60	40	12
	15:45-19:45	🕑 Preliminaries (2 matches)	PWB04	60	40	12
	21:30-23:15	Preliminaries (1 match)	PWB06	60	40	12
09 SEP	10:00-14:00	<ul> <li>Preliminaries (1 match)</li> <li>Preliminaries (1 match)</li> </ul>	PWB08	60	40	12
Friday	15:45-19:45	Preliminaries (2 matches)	PWB10	60	40	12
	21:30-23:15	🕲 Preliminaries (1 match)	PWB12	60	40	12
	10:00-14:00	Preliminaries (2 matches)	PWB14	60	40	12
<b>10 SEP</b> Saturday	15:45-19:45	<ul> <li>Preliminaries (1 match)</li> <li>Preliminaries (1 match)</li> </ul>	PWB16	60	40	12
	21:30-23:15	Ø Preliminaries (1 match)	PWB18	60	40	12
	10:00-14:00	<ul> <li>Preliminaries (1 match)</li> <li>Preliminaries (1 match)</li> </ul>	PWB20	60	40	12
<b>11 SEP</b> Sunday	15:45-19:45	<ul> <li>Preliminaries (1 match)</li> <li>Preliminaries (1 match)</li> </ul>	PWB22	60	40	12
	21:30-23:15	🕲 Preliminaries (1 match)	PWB24	60	40	12
<b>12 SEP</b> Monday	09:00-17:30	<ul> <li>Preliminaries (2 matches)</li> <li>Preliminaries (2 matches)</li> </ul>	PWB25	60	40	12

🧐 Men's event 🛛 🕲 Women's event 💷 Mixed event 🖉 Victory Ceremony

#### Rio Olympic Arena

Date	Session time	Session description	Session			Ticket
butte	Session une		code		В	limit
	09:30-13:30	🕲 Preliminaries (2 matches)	PWB01	60	40	12
08 SEP Thursday	15:15-19:15	Ø Preliminaries (2 matches)	PWB03	60	40	12
mursuay	21:00-22:45	😕 Preliminaries (1 match)	PWB05	60	40	12
	09:30-13:30	Preliminaries (2 matches)	PWB07	60	40	12
09 SEP Friday	15:15-19:15	🦁 Preliminaries (2 matches)	PWB09	60	40	12
rnaay	21:00-22:45	Ø Preliminaries (1 match)	PWB11	60	40	12
	09:30-13:30	🦁 Preliminaries (2 matches)	PWB13	60	40	12
10 SEP Saturday	15:15-19:15	Preliminaries (2 matches)	PWB15	60	40	12
Sacaraay	21:00-22:45	🦁 Preliminaries (1 match)	PWB17	60	40	12
	09:30-13:30	🛽 Preliminaries (2 matches)	PWB19	60	40	12
<b>11 SEP</b> Sunday	15:15-19:15	<ul> <li>Preliminaries (1 match)</li> <li>Preliminaries (1 match)</li> </ul>	PWB21	60	40	12
	21:00-22:45	🛽 Preliminaries (1 match)	PWB23	60	40	12
12 SEP	09:30-15:45	<ul> <li>Preliminaries (2 matches)</li> <li>Preliminaries (1 match)</li> </ul>	PWB26	60	40	12
Monday	17:15-23:30	Preliminaries (3 matches)	PWB27	60	40	12
13 SEP	09:30-13:30	🖁 9th-10th Place (1 match) 🔊 Quarter-final (1 match)	PWB28	70	50	12
Tuesday	15:15-19:15	🦁 Quarter-finals (2 matches)	PWB29	70	50	12
	21:00-22:45	😎 Quarter-final (1 match)	PWB30	70	50	12
14 SEP	09:30-13:30	🞯 11-12 place (1 match) 🐨 Quarter-final 1 (1 match)	PWB31	70	50	12
Wednesday	15:15-19:15	Quarter-finals (2 matches)	PWB32	70	50	12
	21:00-22:45	🕼 Quarter-final (1 match)	PWB33	70	50	12
	09:30-13:30	🕲 9-10 place (1 match) 🞔 Semi-final (1 match)	PWB34	80	60	8
<b>15 SEP</b> Thursday	15:15-19:15	♥ Semi-final (1 match) ♥ Semi-final (1 match)	PWB35	80	60	8
	21:00-22:45	🛽 Semi-final (1 match)	PWB36	80	60	8
10.050	09:30-13:30	♥ 7 - 8 place (1 match) ♥ Bronze medal game (1 match)	PWB37	80	60	8
<b>16 SEP</b> Friday	15:15-19:15	Image: S - 6 place (1 match)         Image: Solid medal game (1 match)         Image: Solid medal game (1 match)         Image: Solid medal game (1 match)	PWB38	90	70	8
77.650	09:30-13:30	<ul> <li>7 - 8 place game (1 match)</li> <li>Bronze medal game (1 match)</li> </ul>	PWB39	80	60	8
<b>17 SEP</b> Saturday	15:15-19:15	© 5 - 6 place game (1 match) © Gold medal game (1 match) © Victory ceremony	PWB40	130	90	8



A high-speed duel of swords, with equipment and organisation similar to Olympic fencing. However, to allow the sport to be practised by amputees, paraplegics and people with cerebral palsy, it has been adapted for wheelchairs.

#### FOR ALL TYPES OF WHEELCHAIR USERS

The chairs are secured to the floor, and the competitors need concern themselves only with movements of the upper limbs. To participate in this sport, it is not necessary to be a wheelchair user. Many athletes can even move around without one some of the time. What they cannot manage is to practise the sport in the same conditions as Olympic athletes.

#### CLASSES

To define the category in which they will compete, athletes undergo functional tests. Dorsal, side and lumbar movements are assessed, as are the flexing and balance of the body with the weapon. There are five classes: 1A, 1B, 2, 3 and 4. The larger the number indicated, the smaller the impairment of the athlete.

#### POWERS

As in Olympic fencing, France and Italy are the references for the sport. No one has results as impressive as Frenchman Christian Lachaud: nine golds, two silver and two bronze medals, between Toronto 1976 and Sydney 2000. Italian Roberto Marson, meanwhile, is the most successful medallist in history: 15, eight of which are gold. Both went up on the podium for epée, foil and sabre events. Brazil's first Paralympic champion was Jovane Gisson at London 2012, in the men's sabre competition B category.

#### How to get there

Youth Arena - Deodoro Zone

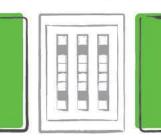
- 😡 Rail (SuperVia) Magalhães Bastos Station
- 🖯 Rail (Supervia) Vila Militar Station
- 🛱 BRT Transolímpica Magalhães Bastos Station
- 🛁 BRT Transolímpica Vila Militar Station

Lludmila Vasileva (R) of Russia in action against Jingjing Zhou (L) of China in the women's individual foil cat B preliminaries at London 2012

### SPECTATOR AREAS

Youth Arena

2000	
EEE	
	9



Date	Session time	Session description		Session code	Price category (R\$) A	Ticket limit
	09:00-12:45	<ul> <li>Individual Sabre - Category A: Preliminaries</li> <li>Individual Sabre - Category B: Preliminaries</li> <li>Individual Sabre - Category A: quarter-finals</li> <li>Individual Sabre - Category B: quarter-finals</li> </ul>		PWF01	10	12
12 SEP Monday	14:00-17:00	<ul> <li>Individual Sabre - Category A: semi-finals</li> <li>Individual Sabre - Category B: semi-finals</li> <li>Individual Sabre - Category A: bronze medal</li> <li>Individual Sabre - Category B: bronze medal</li> <li>Individual Sabre - Category A: gold medal</li> <li>Individual Sabre - Category B: gold medal</li> <li>Individual Sabre - Category B: gold medal</li> <li>Victory ceremony</li> </ul>	۲	PWF02	20	8
	09:00-12:30	<ul> <li>Individual Épée - Category A: Preliminaries</li> <li>Individual Épée - Category B: Preliminaries</li> <li>Individual Épée - Category B: Preliminaries</li> <li>Individual Épée - Category B: Preliminaries</li> <li>Individual Épée - Category A: quarter-finals</li> <li>Individual Épée - Category B: quarter-finals</li> <li>Individual Épée - Category B: quarter-finals</li> </ul>		PWF03	10	12
<b>13 SEP</b> Tuesday	14:00-18:00	<ul> <li>Individual Épée - Category A: semi-finals</li> <li>Individual Épée - Category B: semi-finals</li> <li>Individual Épée - Category B: semi-finals</li> <li>Individual Épée - Category A: bronze medal bout</li> <li>Individual Épée - Category A: bronze medal bout</li> <li>Individual Épée - Category B: gold medal bout</li> <li>Victory ceremony</li> <li>Individual Épée - Category A: gold medal bout</li> <li>Individual Épée - Category A: gold medal bout</li> <li>Victory ceremony</li> <li>Individual Épée - Category B: gold medal bout</li> <li>Victory ceremony</li> </ul>	۲	PWF04	20	8
	09:00-12:30	<ul> <li>Individual Foil - Category A: Preliminaries</li> <li>Individual Foil - Category B: Preliminaries</li> <li>Individual Foil - Category A: Preliminaries</li> <li>Individual Foil - Category B: Preliminaries</li> <li>Individual Foil - Category B: quarter-finals</li> <li>Individual Foil - Category A: quarter-finals</li> <li>Individual Foil - Category A: quarter-finals</li> <li>Individual Foil - Category B: quarter-finals</li> <li>Individual Foil - Category B: quarter-finals</li> </ul>		PWF05	10	12
14 SEP Wednesday	14:00-18:00	<ul> <li>Individual Foil - Category A: semi-finals</li> <li>Individual Foil - Category B: bronze medal bout</li> <li>Individual Foil - Category A: bronze medal bout</li> <li>Individual Foil - Category B: gold medal bout</li> <li>Victory Ceremony</li> <li>Individual Foil - Category B: gold medal bout</li> <li>Victory Ceremony</li> <li>Victory Ceremony</li> </ul>	۲	PWF06	20	8
15 SEP	08:30-14:30	<ul> <li>Team Épée - quarter-finals</li> <li>Team Épée - qurter-finals</li> <li>Team Épée - classification 5-8</li> <li>Team Épée - classification 5-8</li> <li>Team Épée - classification 5-8</li> <li>Team Épée - semi-finals</li> <li>Team Épée - classification 5-6 / 7-8</li> <li>Team Épée - classification 5-6 / 7-8</li> </ul>		PWF07	10	12
Thursday	16:00-20:15	<ul> <li>Team Épée - semi-finals</li> <li>Team Épée - bronze medal bout</li> <li>Team Épée - bronze medal bout</li> <li>Team Épée - gold medal bout</li> <li>Team Épée - gold medal bout</li> <li>Team Épée - victory ceremony</li> <li>Team Épée - victory ceremony</li> </ul>	8	PWF08	20	8
16 SEP	08:30-14:30	© Team Foil - quarter-finals © Team Foil - quarter-finals © Team Foil - classification 5-8 © Team Foil - classification 5-8 © Team Foil - semi-finals © Team Foil - classification 5-6 / 7-8 © Team Foil - classification 5-6 / 7-8		PWF09	10	12
Friday	16:00-20:15	<ul> <li>Team Foil - semi-finals</li> <li>Team Foil - bronze medal bout</li> <li>Team Foil - bronze medal bout</li> <li>Team Foil - gold medal bout</li> <li>Team Foil - gold medal bout</li> <li>Team Foil - gold medal bout</li> <li>Team Foil - victory ceremony</li> <li>Team Foil - victory ceremony</li> </ul>	8	PWF10	20	8



Wheelchair rugby is a dynamic, hard-hitting sport. It's a great spectator event where you can appreciate the skill and strength of the athletes. It is fast-paced and players are only given 40 seconds to score a goal.

#### UNDERSTANDING THE GAME

Wheelchair rugby is a mixed team sport for quadriplegic athletes. It combines elements of rugby, basketball and handball. Players compete in teams of four to carry the ball across the opposing team's goal line.

The wheelchairs are purpose-built, either defensive or offensive, based on the athlete's role in the game.

Players must meet minimum impairment criteria and be classifiable under the sport classification rules. Wheelchair rugby has been a Paralympic sport for several editions of the Games, with 26 countries competing in international competition and more than 10 others developing national programmes.

#### RULES

Wheelchair rugby is played on a hardwood court measuring 28m by 15m. The court is marked with boundary lines, a centre line, a centre circle and two key areas. The centre line divides the court into a front court and back court area. A team's back court includes their goal line. The key areas are located on the two end lines and are 8m wide and 1.75 metres deep, marked by two cones. The teams have 40 seconds to score a goal, which includes only 12 seconds to advance into the front court. The ball is round, allowing accurate bounces and passes. The game consists of four eight-minute quarters with two minute breaks after the first and the third quarter and a five minute interval half-way.

#### WHEELCHAIRS

For safety reasons, there are two types of wheelchair, one for attack and another for defence. The former, more rounded at the front (where the athletes' feet rest), are normally used by those with a lesser degree of impairment and guarantee greater movement. The defensive wheelchairs, meanwhile, are used by players with a lower functional classification, i.e. with a greater degree of impairment. In this case, the chairs have a grid on the front to block the opponent.

#### How to get there

Carioca Arena 1 - Barra Zone

□ BRT Transolímpica and Transcarioca Centro Olímpico Station (west access)
□ BRT Transcarioca - Rio 2 Station (east access)



Mike Kerr (white)of Great Britain reaches out during the Group A match against France on day 8 of the London 2012 Paralympic Games

#### SPECTATOR AREAS Carioca Arena 1







Date	Session time	Session description	Session	Price category (R\$)		Ticket
Date	Session time		code	A	В	limit
	10:30-14:15	O Preliminaries (2 matches)	PWR01	50	30	12
<b>14 SEP</b> Wednesday	16:00-17:30	🕬 Preliminaries (1 match)	PWR02	50	30	12
	19:15-20:45	Treliminaries (1 match)	PWR03	50	30	12
	10:30-14:15	O Preliminaries (2 matches)	PWR04	50	30	12
<b>15 SEP</b> Thursday	16:00-17:30	O Preliminaries (1 match)	PWR05	50	30	12
	19:15-20:45	Treliminaries (1 match)	PWR06	50	30	12
	10:30-14:15	🐲 Preliminaries (2 matches)	PWR07	50	30	12
<b>16 SEP</b> Friday	16:00-17:30	Treliminaries (1 match)	PWR08	50	30	12
	19:15-20:45	Ov Preliminaries (1 match)	PWR09	50	30	12
	10:30-14:15	🕫 7th-8th Place (1 match) 🐨 Semi-Final (1 match)	PWR10	60	40	8
<b>17 SEP</b> Saturday	16:00-17:30	The semi-Final (1 match)	PWR11	60	40	8
	19:15-20:45	Th-6th Place (1 match)	PWR12	50	30	12
<b>18 SEP</b> Sunday	09:00-10:30	🐲 bronze medal (1 match)	PWR13	60	40	8
	12:30-14:30	Image: state of the state of t	PWR14	80	60	8

🥑 Men's event 🛛 🥸 Women's event 🚳 Mixed event 🥈 Victory Ceremony

Wheelchair Termis

In 2016, wheelchair tennis will celebrate 40 years of existence. The man responsible for the creation of the sport is American Brad Parks, an ex-acrobatic skiing athlete, who suffered a spinal cord injury during a jump. The rehabilitation period allowed him to meet Jeff Minnenbraker, a Los Angeles athlete who had already outlined the first strokes of the sport as a wheelchair user. Parks liked what he saw and started to promote the game with great success and, in 1979, the first entity of the discipline was created, in partnership with the United States Tennis Association (USTA).

#### REQUIREMENT

To take part in the sport, it is necessary to be diagnosed with a loco-motor impairment. If limitations in one or more parts of the body are confirmed and the person is considered incapable of taking part in tennis competitions with non-impaired athletes, they will be able to compete in matches for wheelchair users. Players with an upper limb impairment compete in the quad division.

#### **TWO BOUNCES**

The main difference between wheelchair tennis and traditional tennis is the two-bounce rule. The first bounce must be within the court boundaries.

#### How to get there

Olympic Tennis Centre - Barra Zone

□ BRT Transolímpica and Transcarioca Centro Olímpico Station (west access)
□ BRT Transcarioca - Rio 2 Station (east access)

#### THE QUEEN OF TENNIS

The history of wheelchair tennis can be divided into two eras: before and after Esther Vergeer. The Dutch star, who retired in 2013, broke records throughout her career: 42 Grand Slams, seven Paralympic gold medals, 15 years atop the world rankings and 10 years unbeaten. In singles competitions, she has 700 victories and just 25 defeats on her CV.

> Esther Vergeer plays a forehand during her match in the final of the women's singles on day 9 at London 2012



Court 2

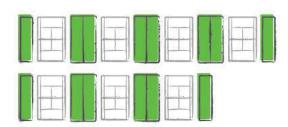
Date	Session time	ime Session description	Session	Price ca (R		Ticke
	aession time		code	А	8	limit
<b>09 SEP</b> Friday	12:00-21:00	ପ୍ତ Singles: first round ୭ Doubles: first round ଫୁଷ୍ଟ Quad singles: first round	PWT02	20	æ	12
<b>10 SEP</b> Saturday	12:00-21:00	ତ୍ତ Singles: first round ଫୁ Doubles: first round ଫୁଷ୍ଟ Quad singles: quarterfinals ଫୁଷ୍ଟ Quad doubles: quarterfinals	PWT06	20	372	12
<b>11 SEP</b> Sunday	12:00-21:00	② Singles: second round         ③ Doubles: second round         ⑨ Singles: second round         ⑩ Doubles: quarterfinals         ⑨ Quad doubles: semifinals	PWT10	40	372	8
<b>12 SEP</b> Monday	12:00-21:00	<ul> <li>Singles: third round</li> <li>Singles: quarterfinals</li> <li>Doubles: quarterfinals</li> <li>Oud singles: semifinals</li> <li>Doubles: semifinals</li> </ul>	PWT14	40	S	8
<b>13 SEP</b> Tuesday	12:00-22:30	<ul> <li>Singles: quarterfinals</li> <li>Doubles: semifinals</li> <li>Singles: semifinals</li> <li>Quad doubles: bronze medal match</li> </ul>	PWT18	40	879	8
<b>14 SEP</b> Wednesday	12:00-22:30	ଷ୍ମ singles: semifinals ଫୁଷ୍ଠ Quad singles: bronze medal match	PWT21	40	200	8

🥑 Men's event 🛛 👳 Women's event 🛛 🥨 Mixed event 🏾 🎳 Victory Ceremony

SPECTATOR AREAS Olympic Tennis Centre

#### SPECTATOR AREAS Olympic Tennis Centre

#### Court 3-9



Date	Sector time	ssion time Session description	Session	Price category (R\$)		Ticket
	Session time		code	A		limit
<b>09 SEP</b> Friday	11:00-21:00	ପ୍ତ Singles: first round ୭ Doubles: first round ଫୁଡ Quad singles: first round	PWT03	10	3	12
<b>10 SEP</b> Saturday	11:00-21:00	ତ Singles: first round ଫ Doubles: first round ଫିଅ Quad singles: quarterfinals ଫେଅ Quad doubles: quarterfinals	PWT07	10	-	12
<b>11 SEP</b> Sunday	11:00-21:00	<ul> <li>Singles: second round</li> <li>Doubles: second round</li> <li>Singles: second round</li> <li>Doubles: quarterfinals</li> </ul>	PWT1	10	3	12
<b>12 SEP</b> Monday	11:00-21:00	<ul> <li>Singles: third round</li> <li>Singles: quarterfinals</li> <li>Doubles: quarterfinals</li> <li>Doubles: semifinals</li> </ul>	PWTIS	20	•	8
<b>13 SEP</b> Tuesday	12:00-22:30	Singles:quarterfinals Doubles: semifinal	PWT19	20		8

The above includes all possible events for this court. The final court assignments and order of play are subject to change up until the day of the session.

Ø Men's event
Ø Women's event
Ø Wixed event
Ø Victory Ceremony

#### SPECTATOR AREAS Olympic Tennis Centre

Centre Court



Date	Session time	Session description	Session	Price category (R\$)		Ticket
Date	Session time		code		В	limit
09 SEP	11:00-17:00	<ul> <li>☑ Singles: first round</li> <li>☑ Doubles: first round</li> <li>☑ Quad singles: first round</li> </ul>	PWT01	40	20	12
Friday	18:30-22:30	<ul> <li>Singles: first round</li> <li>Doubles: first round</li> <li>Quad singles: first round</li> </ul>	PWT04	40	20	12
10 SEP	11:00-17:00	<ul> <li>Singles: first round</li> <li>Doubles: first round</li> <li>Quad singles: quaterfinals</li> <li>Quad doubles: quaterfinals</li> </ul>	PWT05	40	20	12
Saturday	18:30-22:30	ତି Singles: first round ଡ Doubles: first round ଔଷ Quad singles: quaterfinals ଅଷି Quad doubles: quaterfinals	PWT08	40	20	12
11 SEP	11:00-17:00	<ul> <li>Singles: second round</li> <li>Doubles: second round</li> <li>Singles: second round</li> <li>Doubles: quarterfinals</li> <li>Quad doubles: semifinals</li> </ul>	PWT09	50	30	8
Sunday	18:30-22:30	<ul> <li>Singles: second round</li> <li>Doubles: second round</li> <li>Singles: second round</li> <li>Doubles: quarterfinals</li> </ul>	PWT12	40	20	12
	11:00-17:00	<ul> <li>Ø Singles: third round</li> <li>Ø Singles: quarterfinals</li> <li>Ø Doubles: quarterfinals</li> </ul>	PWT13	40	20	12
12 SEP Monday	18:30-22:30	<ul> <li>Singles: third round</li> <li>Singles: quarterfinals</li> <li>Doubles: quarterfinals</li> <li>Quad singles: semifinals</li> </ul>	PWT16	50	30	8
<b>13 SEP</b> Tuesday	12:00-22:30	Image: Semifinals         Singles: semifinals         Doubles: bronze medal match         Image: Semifinals         Image: Open content of the semification of the semifica	PWT17	70	50	8
<b>14 SEP</b> Wednesday	12:00-22:30	Ø Singles: semifinals         Ø Singles: bronze medal match         Ø Quad single: gold medal match         Ø Quad single: victory ceremony	PWT20	70	50	8
<b>15 SEP</b> Thursday	12:00-22:30	<ul> <li>Doubles: bronze medal match</li> <li>Doubles: gold medal match</li> <li>Doubles: victory ceremony</li> <li>Singles: gold medal match</li> <li>Singles: victory ceremony</li> </ul>	PWT22	70	50	8
<b>16 SEP</b> Friday	12:00-22:30	Singles: bronze medal match     Singles: gold medal match     Singles: victory ceremony     Doubles: gold medal match     Doubles: victory ceremony	PWT23	70	50	8

The above includes all possible events for this court. The final court assignments and order of play are subject to change up until the day of the session.

🔮 Men's event 🛛 🕲 Women's event 🚳 Mixed event 🥈 Victory Ceremony



# **GENERAL INFORMATION**

Rio 2016 wants all ticket holders to have a fantastic time at the Paralympic Games. Here are some general rules that will help you enjoy memorable moments at the event. Take the time to also read the following documents on the Rio 2016 ticket website: **Rio 2016 Ticket Licence Agreement and the Rio 2016 Terms and Conditions of Ticket Purchase and Rio 2016 Spectator Policy.** 

## RIO 2016 COMMUNICATION TO SPECTATORS

Ticket holders must be informed of, and abide by, all spectator ticket user rules, including no resale, ambush and security policies. All these topics are explained in detail in the Rio 2016 Ticket Licence Agreement, the Rio 2016 Terms and Conditions of Ticket Purchase and the Rio 2016 Spectator Policy.

### SAFEGUARDING OF TICKETS

Once you receive your tickets, you (and anyone to whom you might give a ticket) are responsible for their safekeeping. Rio 2016 may not be able to replace tickets that are lost, stolen, forgotten or damaged. If you arrive at the venue without a ticket or with a ticket that is damaged or illegible, you will not be admitted to the session.

# RESALE AND REDISTRIBUTION RESTRICTIONS

The only way to ensure that your tickets are genuine is to purchase them directly from Rio 2016 or our officially authorised partners. For residents of Brazil, individual tickets may only be purchased from Rio 2016. For residents of all other countries and territories, tickets can only be purchased from the Authorised Ticket Reseller appointed by the NOCs for your country or territory. Nobody else is authorised to sell or distribute tickets for Rio 2016, and the unauthorised resale of tickets is a violation of the terms and conditions of sale and may result in the tickets being cancelled. No reseller other than the Authorised Ticket Resellers listed at www.rio2016.com/ spectators are authorised to sell Rio 2016 tickets. The Brazilian Government has enacted specific legislation in relation to the sale of Rio 2016 Paralympic tickets. Reselling Paralympic tickets at a price higher than the face value is a criminal offence punishable by substantial fines and may result in other serious consequences. Local law enforcement, operating independently from Rio 2016, will be diligently monitoring, investigating and pursuing offenders and their organisations from now until the end of the Paralympic Games. Please remember that it is always important to "play by the rules" when it comes to the purchase and resale of tickets.

# TICKETING FAQ

# WHO CAN APPLY?

#### 1. Who can buy tickets for the Rio 2016 Paralympic Games?

Brazilian residents over 18 years of age who have a Brazilian personal tax ID (CPF) can purchase tickets via the ticket website, using a Brazilian issued Visa card or the Rio 2016 Virtual Payment solution. If you are under 18 years of age, you can ask an adult to buy tickets for you. Keep in mind that the cardholder's name must be the same as the name you use to register with the Rio 2016 Ticket Programme.

#### 2. How can people not residing in Brazil buy tickets?

If you do not reside in Brazil, you can purchase tickets from the Authorised Ticket Reseller (ATR) which has been appointed for your territory. More information about the Authorised Ticket Resellers around the world is available at **www.rio2016.com/spectators**.

# PURCHASE PROCESS

#### 3. What are the stages of the Ticket Programme?

From 7-30 September 2015, you will have a chance to apply for the random draw for Paralympic Games tickets. If you do not apply for tickets in the first draw during this period, you must wait until December 2015, when the first-come, first-served sales begin for the remaining tickets. The final stage is the sales of any remaining tickets in person at Rio 2016 ticket box offices, from June 2016 onwards.

#### 4. Registration is followed by the random draw. Why is this necessary?

The draw is conducted to ensure that the process is fair, transparent and reliable, and that all those who apply will have an equal chance of purchasing tickets. The random draw will be carried out using a digital tool developed by German company CTS Eventim and which has been used at other major events. The process will be independently audited, in line with our commitment to deliver a fair, transparent and reliable programme.

#### 5. How can I apply for the draw?

You can apply for the draw from 7-30 September 2015, by visiting the Rio 2016 ticket website, registering (only if you have not done so before), and submitting your ticket request application. The Ticketing Guide has all the necessary information to complete your ticket request application. There will be around 300 sessions to choose from, across 23 Paralympic disciplines, and two ceremonies. You may request up to eight or 12 tickets per session, and you can apply for up to 20 different sessions during the draw phase. To apply for tickets, you will first need to register, providing your personal information and payment and delivery details.

#### 6. How will the draws be conducted?

Once the application period for the draw closes, the random draw proceeds according to the following rules:

• The draw will be carried out with a digital tool which has been tested and will be independently audited.

• The draw will be conducted individually for each sport session, and will be done by session, not by applicant. For instance, all those who have registered to buy a ticket for the heats on the first day of the swimming competition will have an equal chance of obtaining tickets for this session.

• When an applicant is drawn for a specific session, they are either awarded all of the tickets they requested for that session (pending availability) or none of them. For example, if you have applied for four tickets for a specific session of swimming, you will be awarded all four or none.

#### 7. Will there be a non-draw ticket sales phase?

In December 2015, any tickets not purchased during the random draw will be available online on a first-come, first-served basis. During this stage, fans – even those who have not registered yet – can visit the Rio 2016 ticket website, see which sessions are still available, and purchase tickets in real-time. Tickets can be purchased online right up to the beginning of the Games, subject to availability.

#### 8. When will tickets go on sale at ticket box offices?

About three months before the Games, in June 2016, Rio 2016 ticket box offices will open and any remaining tickets will be available for purchase. The locations and opening dates of ticket box offices will be announced later.

#### 9. How many tickets will be available for purchase?

Around 3.3 million tickets will be available for purchase for approximately 300 sports sessions and the opening and closing ceremonies. Most tickets will be sold during the draw. The remaining tickets, along with any that have not been sold during the draw, will be available for purchase from December 2015.

# 10. During the draw, can I submit several applications in order to increase my chance of being awarded tickets?

No. You may only submit one application per ticket account during the draw, and may only register to create one ticketing account per person.

#### 11. Can I withdraw my application during the draw stage?

Yes, as long as you do so before the application deadline. Just sign in to your Rio 2016 ticket account and click on your request, and you will have the option of withdrawing your application. Once the application period ends, all submitted applications are final and cannot be withdrawn. If you are successful in the draw, you will receive an email informing you of what you were awarded and providing more details on the payment process. Your order is not confirmed until payment has been successfully collected.

#### 12. Can I alter my request after submitting it?

Yes, as long as you do so before the application deadline. You will have to access your Rio 2016 ticket account to withdraw your application to be able to add or remove a session or change any personal data or information. After altering everything you want to, note that you must submit the application again and you will be requested to insert the payment information once more.

#### 13. Do I need to purchase a ticket for my children?

Children under the age of 2 at the time of the event do not need a ticket, provided they remain in the arms/lap of their parent and do not occupy a seat. Children aged 2 and over require a ticket.

#### 14. Is it possible to receive only a portion of the tickets for a session that I apply for?

No, you might not be awarded tickets for all the sessions you apply for, but if you are awarded tickets for a particular session, you will be awarded the quantity of tickets you requested for that session. For example, if you apply for six tickets for a football 7-a-side session you will either be allocated all six tickets or none.

# 15. If I am awarded tickets but want to purchase only part of my request, can I cancel or change my order?

You cannot alter or cancel part of your order, no matter how many tickets you were awarded. If you decide to absolutely cancel your request, all tickets included will be automatically cancelled.

# PAYMENT AND PRICES

#### 16. What forms of payment are accepted for the purchase of tickets?

In recognition of Visa's longstanding support of the Olympic and Paralympic Games, only Visa cards will be accepted for all Rio 2016 ticket purchases. The following forms of payment are accepted on the Rio 2016 ticket website: Visa cards (credit only) or the Rio 2016 Virtual Payment solution. You can pay for your tickets in up to three installments with any Brazilian-issued Visa credit card, and in up to five installments using a Bradesco Visa credit card. During the ticket draw and the online sales phase, you will be able to request, free of charge, a Rio 2016 Virtual Payment solution, with which you can pay your ticket orders. You will be able to recharge the Virtual Solution through several means, including billet banking and bank transfer. For more information, please visit **www.rio2016.com/pagamentovirtual**. Rio 2016 ticket box offices will open in June 2016. At the box offices, ticket purchases can be made by Visa card or in cash.

#### 17. I do not have a Visa card. What should I do?

You will need a Visa card to purchase tickets online, and a Visa card or cash for all purchases when you arrive at the Games. Visa cards are easy to obtain, so plan ahead and apply for yours now by contacting your bank or by vising visiting **www.visa.com.br/contatos**. You can also use the Rio 2016 Virtual Payment solution in an easy, fast and convenient way by accessing **www.rio2016.com/virtualpayment**. You may reload it anywhere that accepts electronic payments.

#### 18. How much will tickets cost?

Ticket prices for sports sessions range from R\$10 (table tennis and athletics marathon) to R\$130 (wheelchair basketball). The tickets for the ceremonies will range from R\$100 to R\$1,200. Ticket prices vary according to the competition phase (preliminaries or finals) and the available inventory in the venue. Most sessions have either one to three different price categories, but some have up to four (such as the opening and closing ceremonies). Access the ticket prices here.

#### 19. Will any discounts be offered?

Yes, people with impairments, wheelchair users and people with reduced mobility or additional accessibility requirements, along with their companions, senior citizens (over 60 years old) and obese people will be able to buy tickets in any price category for the Paralympic Games at half-price, provided they are Brazilian residents. For all sports sessions, tickets in the lowest price category will be sold at half-price to students and teachers from Rio de Janeiro public schools. Appropriate ID will be required to confirm half-price eligibility in all cases. Children under the age of 2 do not need a ticket, provided they remain in the arms/lap of their parent and do not occupy a seat. Children aged 2 and older require a ticket.

#### 20. If I no longer want my tickets can I get a refund or resell them?

Customers will have the opportunity to return their tickets for resale at face value through the official Rio 2016 channel. If the tickets are resold, the purchaser will receive a refund equivalent to the full face-value of the tickets. This will be the only authorised and legal way to resell tickets. Further details will be announced soon. Please remember that reselling tickets for more than their face value is illegal, and that buying tickets from unauthorised sources runs the risk of the tickets being invalid or counterfeit.

#### 21. Are there any fees or taxes for purchasing tickets?

No, if you choose to have special, commemorative tickets delivered to your home via SEDEX, there will be an additional charge of R\$12, regardless of the amount of tickets purchased.

#### 22. Are there any free events?

Although there are no free tickets, parts of some competitions will take place on public streets outside the official venues. For example, parts of the marathon, cycling road, triathlon and sailing competitions will be visible from outside the ticketed venues, though the start, finish and medal victory ceremonies will take place inside the ticketed areas.

## SEATING

#### 23. Can I be seated next to my friends?

Only tickets that are purchased together in the same order/account will be seated together.

#### 24. Will all of my tickets for a session be seated together?

Tickets purchased at the same time will be seated together. Any additional tickets for the same session and in the same price category purchased at a later date will be seated together, but may not be seated with tickets previously purchased.

# ACCESSIBILITY

#### 25. Will there be seating for people with special needs?

Yes, seating will be available for fans with reduced mobility and for obese people. There are a limited number of these seats at each venue, and they will be sold subject to availability.

#### 26. What additional accessibility seating options are available?

We will do all we can to give people with an additional accessibility requirement a great spectator experience, including offering special seating areas within the venue for those with accessibility needs. The options are:

- Wheelchair users and companions
- People with reduced mobility (mobility restrictions not requiring a wheelchair) and companions
- Obese people

• People with other documented impairments (hearing impaired, visually impaired, etc.) and companions

# DELIVERY

#### 27. How will tickets be delivered? Can I collect my tickets at the ticket office?

For your convenience, when you purchase tickets online, you will have the option of having special, souvenir tickets with a commemorative design delivered to your home address by express courier (SEDEX). SEDEX delivery is the safe, convenient option which allows you to avoid queues at ticket box offices, and commemorative tickets make great Games souvenirs. We highly recommend that you take advantage of this offer.

# CONTACT US

#### 28. Who can I contact if I have a ticketing enquiry?

The Rio 2016 ticket customer service team is available to answer any questions you may have. Callers in Brazil should call 3004-2016. Opening hours are Monday-Saturday, 8.00am – 9.00pm. Calls are charged at the same rate as calls to a landline (plus applicable taxes). Spectators from outside Brazil should contact the Authorised Ticket Reseller designated for their territory with any enquiries related to the purchase of Paralympic Games tickets.

#### PHOTO CREDITS

COVER Getty Images/Gareth Copley

P. 2 iStock

P. 5 Getty Images/Buda Mendes

P. 7 Getty Images/Clive Rose

P. 10 (First column) EOM/Video screenshot Rio 2016/Alex Ferro EOM/Video screenshot

P. 11 (First column) EOM/Video screenshot EOM/Video screenshot Rio 2016/Alex Ferro Getty Images/Buda Mendes (Second column) EOM/Video screenshot EOM/Video screenshot Rio 2016/Alex Ferro EOM/Video screenshot

P. 12 Rio 2016/Alex Ferro

P. 13 Rio 2016/Alex Ferro Rio 2016/Alex Ferro

P. 15 (First column) Consórcio Vigliecca Marobal CO-RIO (Second column) Consórcio Vigliecca Marobal Consórcio Vigliecca Marobal

P. 16 Getty Images/Buda Mendes P. 17 Rio 2016/BCMF Arquitetos Rio 2016/Lumo Arquitetura

P. 21 Rio 2016/EDS

P. 25 Getty Images/Jamie Squire

P. 28 Getty Images/Dennis Grombkowski

P. 29 Getty Images/Mark Kolbe

P. 32 © Getty Images/Dennis Grombkowski

P. 34 Getty Images/Buda Mendes

P. 40 Getty Images/Justin Setterfield

P. 42 Flickr/Saulo Cruz

P. 44 Getty Images/Clive Rose

P. 46 Getty Images/Scott Heavey

P. 48 Getty Images/Julian Finney

P. 50 © Getty Images/Ben Hoskins

P. 52 Getty Images/Dennis Grombkowski

P. 54 Getty Images/Matthew Lloyd P. 56 Getty Images/Michael Steele P. 58

Getty Images/Ben Hoskins

P. 60 Getty Images/Phil Cole

P. 62 Getty Images/Harry Engels

P. 64 Getty Images/Dan Kitwood P. 66

Getty Images/Clive Rose

P. 72 Getty Images/Matthew Lloyd

P. 76 Rio 2016/Alex Ferro

P. 78 Getty Images/Shaun Botterill

P. 80 Getty Images/Michael Steele

P. 82 Getty Images/Christopher Lee

P. 84 Getty Images/Julian Finney





Casa da Moeda do Brasil EF Education First Ottobock

GOVERNMENTAL PARTNERS



#### 9.2015

This material shall not be duplicated by any means, except with prior and express consent (in writing) from the Rio 2016 Organising Committee for the Olympic and Paralympic Games. Authorisations for copy should be submitted by email to brandprotection@rio2016.com

Rio 2016 Organising Committee for the Olympic and Paralympic Games

rio2016.com